



TargetScreener

 A Comprehensive Solution for Screening and Multi-target Quantitation

Innovation with Integrity

UHR-TOF MS

Target Screening and Quantitation Demands



For a variety of applications, including toxicology, forensics, food safety, environmental protection, and doping control, many laboratories need tools to rapidly screen for target compounds with a high degree of accuracy. These targets are often sought from diverse matrices and may be present across a broad dynamic range. In addition to qualitative screening information, there is often a need for multi-target quantitation.

Bruker's TargetScreener is designed for both targeted and non-targeted workflows in routine and research laboratory environments. With high resolution and sensitive instrumentation, an accurate and highly curated database, and powerful software for data analysis, TargetScreener provides unique capabilities for reliable, simultaneous detection and quantitation of multiple targets in a large variety of different matrices.

Additionally, the methodology for data collection generates a unique depth and breadth of data, supporting routine retrospective analyses and non-targeted discovery screening to help deliver the critical answers you need - both today and tomorrow.

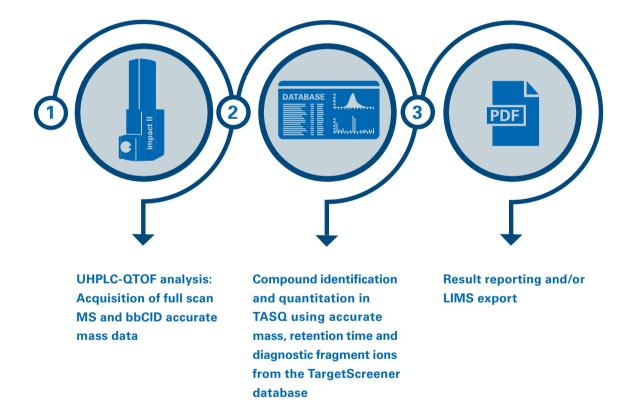
Toxicology · Forensics · Food Safety · Environmental Protection



Bruker's TargetScreener Solution

Bringing the full power of exact mass analyses to multiplexed laboratory screening and quantitation demands, this comprehensive UHPLC-QTOF analytical solution is ready to work directly "out of the box" and includes:

- UHR QTOF mass spectrometer with Full Scan MS and broadband CID (bbCID) MS/MS methods
- An Elute UHPLC system, with Bruker columns, mobile phases, and QC standard
- TASQ screening and quantitation software for rapid data processing, including ready methods for multi-target screening
- The high quality and robust TargetScreener database including more than 3000 entries relevant for food safety, environmental protection, and toxicology research screening.



The combination of high quality MS and MS/MS data, a highly curated database, and powerful data processing software enables both routine screening and in-depth retrospective analyses to detect criminal activity or industrial negligence, support better patient care, and promote better human, animal, and environmental protection. use_y = True d.use_z = False tion = "MIRROR_z": d.use_x = False d.use_y = False d.use_y = False

A Highly Curated Database of > 3000 Compounds

- ✓ Pesticides
- Veterinary drugs
- ✓ Drugs of abuse incl. NPS
- Pharmaceuticals
- Environmental compounds
- Toxins

Encompassing a broad array of target compounds relevant to current regulatory screening requirements, the Target-Screener database has been created with multiple analytical elements for confident identification using full scan MS and bbCID MS/MS accurate mass data acquired on UHR QTOF instruments with up to 10 annotated qualifier ions per target, supported by the use of the 'True Isotopic Pattern' (TIPTM) and retention times.

The database is consistently updated in collaboration with customers around the world with an eye to increasingly stringent governmental detection and reporting demands. Individual laboratories may add their own targets to support supplemental screening and research interests.

Target analytes are confidently differentiated based on four key components: mass accuracy, retention time, detection of diagnostic ions, and observed isotopic patterns, with color-coded scoring for easy visualization of results. Coupled with the high quality of the curated TargetScreener database, this approach significantly reduces false positives.

Fully Compliant with SANTE/ 11813/2017 International Guidelines

The criteria for SANTE guidelines have been met in validation studies, including for difficult matrices (such as leek and orange), using the TargetScreener. TASQ software further supports criteria fulfillment and result reporting.

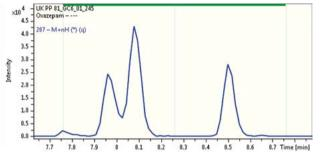
- RT difference (peak in chromatogram of sample versus standard): ≤0.1 min
- 2 MS ions present, preferably molecular ion plus fragment ion using QTOF:
 - 1 ion from full scan MS and ≥1 ion from bbCID MS/MS
- Mass error:

For m/z <200 Da: < 1 mDa For m/z ≥200 Da: ≤ 5 ppm

"Analytical Quality Control and Method Validation Procedures for Pesticide Residues Analysis in Food and Feed" SANTE-11813-2017

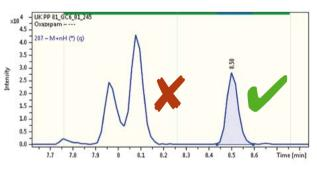
TargetScreener Workflow

- 1. Generation of EIC traces for Principal lons
- → Oxazepam: [C₁₅H₁₁CIN₂O₂+H]⁺= 287.058182

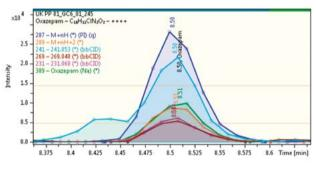




2. Chromatographic peak check. If more than one, matched with correct retention time.



3. Verification via diagnostic ions: in-source and bbCID fragments, isotopes, and adducts.



4. Scoring based on four criteria: Mass accuracy, retention time, diagnostic ions, and isotopic pattern.

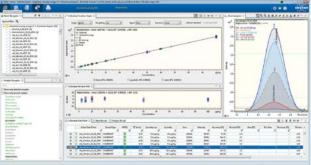




M Mass accuracyR Retention time

- **S** Isotopic pattern
- **Q** Diagnostic ions

5. Quantitation: Concentrations of confirmed compounds are instantaneously calculated.



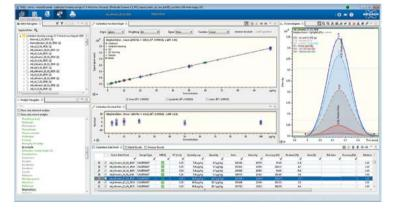
TASQ for Rapid Screening AND Quantitation

Í

define (a)	8 B B 4 4 8											0=0	-
	testinger 1 V T - 1 0 P T -	E Analysis Republic 12	- Back Taraba	 						11-1	8×++M+		
	WHEREALD, 495-10 WHEREALD, 415-10 WHEREALD, 415, 415-10 WHEREALD, 415-10	11 dinter 13 Anter 14 Ottophener 15 Cathophener 16 Cathophener 16 Cathophener 16 Cathophener 18 Canadhalan 19 Cathophener 19 Cathophener 10 Cathophe			×	V 430 430 430 430 430 440 440 440	14883		2 C C C C C C C C C C C C C C C			- V	Ann Y 17941 17941 1991 1991 1991 1991 1991 19
Image: Construction Image: Construction	(\$ 4.5,52,454 (8) (\$ 5.6,52,15,454 (8) (\$ 5.6,52,15,454 (8) (\$ 5.6,52,15,454 (8) (\$ 5.6,55,154 (8)) 100 (8)) 100 (8)) 100 (8)) 100 (8)) 100 (8)) 100 (8)) 100 (8)) 100	3 Propagation	Marting Marting Martin	 31000 1001 24007 1008	All Longodie Jan	10			93 Johnstey M 100		1	4 No.	1001 .
	Neuros Asentos Pasarenesis Lodaus Aresu Raser Raser	 CALADIT A. Commonput II California California	ana Collector	 				Max Seconds 11 10 ⁴ Mayles Au 20 ⁴ Mayles Au 21 ⁴ Mayles Au				-	Q -

Bruker's intuitive TASQ software is uniquely fitted to provide screening and quantitation of targeted compounds in one continuous workflow. Screening result review is supported by simplified color coding of matched parameters, and detailed information on individual diagnostic ions is just a click away.

Screening Review perspective in TASQ

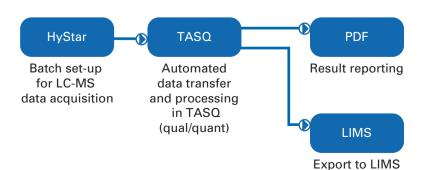


TASQ enables full quantitation, for an unlimited number of targets, within the same graphical user interface. Pre-defined rules, which can be adapted and extended to meet a laboratory's specific interests or requirements, flag "alarm" levels of targets. If desired, single-point and legacy calibration functions are applicable within the software.

Automated and Integrated

From data acquisition to direct export of results to PDF or LIMS

Supporting demands of time and priority interests in routine laboratories, the modern client-server architecture of the TASQ software allows multiple users to access the same server for parallel data acquisition and evaluation, all with seamless integration and direct reporting and/or data export to LIMS.



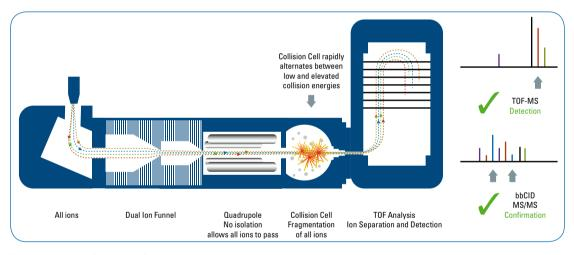
Quantitation perspective in TASQ

"All of the Data, All of the Time"

Alternating full scan MS and broadband CID

Bruker's TargetScreener workflow uses alternating collection of full scan MS data and broadband CID MS/MS. This unbiased approach, with an elevated collision energy and no isolation of specific precursor ions during bbCID data acquisition, provides a clear analytical advantage, enabling:

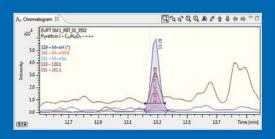
- Wide discriminatory capacity for the detection of an unlimited number of targets over a large dynamic range
- Detection of trace compounds that, due to their low intensity, failed to be selected as precursors in standard data-dependent acquisition modes
- In-depth retrospective screening and discovery workflows, especially useful when new targets are added to the database
- Suspect compound screening based on accurate mass determination and isotope pattern fit, without the need for reference standards



Schematic of TargetScreener bbCID data acquisition

Food Safety: Confident detection of pesticide residues in spinach

Participating in European Proficiency Test Screening Methods in Fruits and Vegetables in 2016 (EUPT-FV-SM-08), a French lab using the TargetScreener solution detected and simultaneously quantitated residual concentrations of pesticides in a blinded spinach homogenate, and was one of 12 of 83 participating laboratories correctly detecting all 15 pesticides.



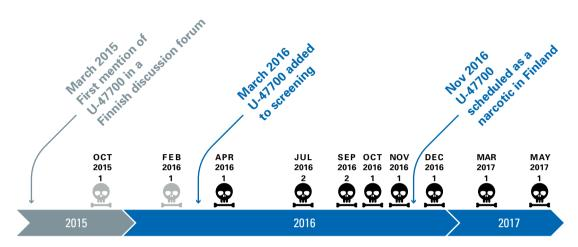
Detection of Fenpyrazamine (0.060 mg/kg) including five qualifier ions

Facilitating retrospective and secondary analyses beyond the conventional known unknown screening

As target databases are expanded with the discovery of new emerging threats or the regulation of new suspect compounds, the unrestricted nature of MS and MS/MS fragmentation data collected via the TargetScreener workflow is ideal for retrospective analyses. No additional data collection is required, even for low abundant compounds. This approach offers a significant analytical advantage for a wide array of applications, including:

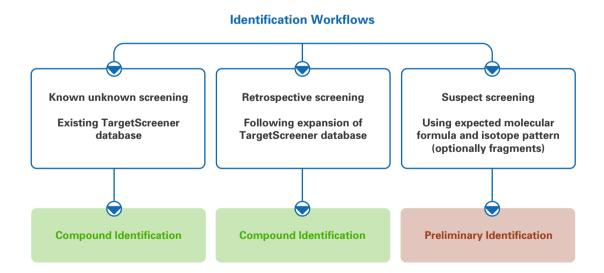
- Food safety: Unexpected food contamination or adulteration (e.g., new veterinary drugs in meat, melamine in milk products)
- Environmental studies: Pesticides and pharmaceuticals in waste or river water
- ✓ Forensics: Emergence of new psychoactive subtances (NPS), criminal investigations, and post-mortem analyses
- Sports toxicology: Performance-enhancing substances (doping control)

In particular, forensic laboratories need to quickly adapt their screening methods to keep pace with the constant emergence of new psychoactive substances (NPS). Retrospective analysis is a valuable tool for identifying new drugs in unexplained deaths without having to reanalyze samples.



Post-mortem cases in Finland due to U-47700. Death cases before March 2016 were subjected to retrospective analysis after addition of the NPS U-47700 to the TargetScreener database. (Reference: https://www.sciencedirect.com/science/article/pii/S0379073819301707)

If no reference substances are available, a suspect screening can be performed with the Target-Screener. A suspected compound can be searched using only the molecular formula (and optionally, predicted fragment information) by virtue of the mass accuracy and the 'True Isotopic Pattern' of the detected signals.



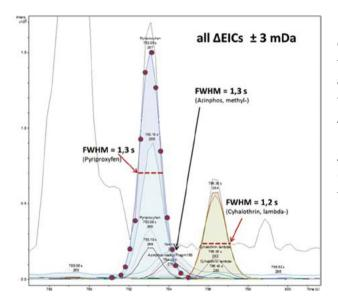
Extended Scope of Detection Capabilities

Supporting environmental, food, and feed safety workflows

The addition of Bruker's GC-APCI II source to the TargetScreener offers a powerful expansion of target scope, including volatile and non-polar pesticides, and persistent organic pollutants (POPs).

Easy switching between the LC-ESI and GC-APCI sources enables configuration flexibility depending on your laboratory's analytical requirements. The complete setup is fully software integrated.





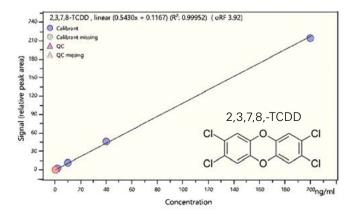
In complex matrixes with a great variety of substances, efficient separation and confident detection is achieved through the combination of excellent GC peak resolution and fast MS scanning (>8 Hz) rates, and is well matched to meet EU and US EPA (Environmental Protection Agency) requirements.

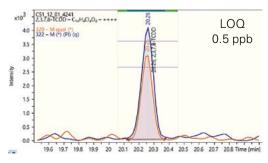
As in the HPLC TargetScreener workflow, the complete (data independent) collection scheme supports the detection and quantitation even of trace amounts.

The high scanning speed of the GC-APCI TargetScreener delivers more than 10 points per peak for accurate quantitation.

Dioxin analysis using GC-APCI with high resolution QTOF

Even residual levels of pesticides and POPs can have toxicological effects on human and animal health and damage natural ecosystems. With LODs of 0.1-1 ppb, PCBs, PCDDs, and PCDFs (among other targets) can be clearly identified and quantitated from food, water, soil, and air samples.



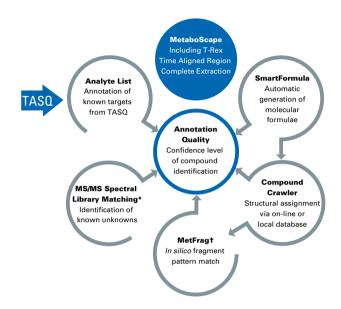


Calibration curve (left) from 0.5 to 200 ppb and extracted ion chromatograms (above) at 0.5 ppb (LOQ) for 2,3,7,8,-TCDD ("Seveso toxin").

Beyond Target Screening

From Unknown to Known Target Discovery using MetaboScape

The comprehensive information gained from accurate mass MS and MS/MS data allows for the discovery of analytes that go far beyond the original compounds covered by targeted screening. The optional add-on Bruker MetaboScape software expands the capabilities to identify known compounds and investigate true unknowns with confidence and ease by using multiple tools for seamless annotation. In addition, MetaboScape enables both univariate and multivariate statistical analysis to mine complex sample sets and detect differences for exploring potentially new targets.




Compound identification in Bruker's MetaboScape software (*Including the MetaboBASE Personal Library with more than 100,000 compounds, derived from the METLIN library of the Scripps Research Institute; † Sebastian Wolf, Stephan Schmidt, Matthias Müller-Hannemann and Steffen Neumann, BMC Bioinformatics 2010, 11:148)

Environmental Monitoring: Analysis of River Water

The River Clun (Wales, UK) was found to be in failure of the environment standards of the EU's Water Framework Directive. A ten-month study was conducted to determine which chemical compounds, likely resulting from the discharge of wastewater treatment plants, were responsible. Passive sampling devices were deployed for four-week periods at eight sampling points along the river. In addition to the detection of known targets (using the TargetScreener workflow) various unknowns were detected and identified using MetaboScape PCA models and annotation tools.

30 Scores	Legend	RT (min)	m/z meas.	M meas.	lons	MS/MS	Name	Molecular For_	Annotations	AQ .	Annotation Source	Boxplot	
	-	8.28	192.13841	191.13113		As	DEET (Diethylt	C12H17NO		311	AL_TargetScreener_2.1_p_		
	Site:	3.59	152,10726	151.09998	2.4	4.4	Norephedrine	CpH13NO	(ALE)		AL_TargetScreener_2.1_p		
	-	4.92	264,19612	263.18884	2.4	dis .	Tramadol	C16H25NO2	ATER 100		AL_TargetScreener_2.1_p_		
		3.53	251,05959	250.05232	± *		Sulfadiatine	C10H10NaO2S	AIE	H.	AL_TargetScreener_2.1_p		
T	2	6.65	399.07698	398.06970	2.8		Sulfasalazine	C18H14N4O3S	A3 (0)	H.	AL_TargetScreener_2.1_p_		
0		8.27	278.19025	277.18298	2.8	4.4	Amitriptyline	C20H23N		81.	AL_TargetScreener_2.1_p		
1	3/12 🕥 3	6.61	311.15111	310.14384	+ #	44	Norcitalopram	C10H10FN2O	A		AL_TargetScreener_2.1_p_		
		4.01	370,18307	369.17580	2.8	4.4	Amisulpiride	C17H27N3O2S	E38 (17)		AL_TargetScreener_2.1_p_		
	-000 @ 4	12,46	330.21015	329.20287		44	Tralkoxydim 2	CapHanNOs	AL 101		AL_TargetScreener_2.1_p_		
	5	6.55	325.16629	324,15901	24	44	Citalopram	C20H21FN20	AL 187		AL_TargetScreener_2.1_p		
		3.66	239,14901	238.14186		44	Pentaethylene	C10H22O8	E	11	Bruker MetaboBASE Per		
the	6	8.45	191,16432	190.15704	1.4	44	1-(2-Butoxy-1	C10H22O3	E20 (23)	11	Bruker MetaboBASE Per.,		
1.		14,39	353,26646	330.27716		24	1-Monopalmitin	C10H36O4	(1111)	11	Bruker MetaboBASE Per	100	
the		6.24	165.09108	164,08380	1.	4.4	3-Phenylbutyri	C10H12O2	EX 22		Bruker MetaboBASE Per	1	
1000 2000 PC2	6 8	13.54	259.20556	258.19828	÷ #	44	6-Acetyl-1,1,2,	C18H280	(ALC)	11	Bruker MetaboBASE Per		
2000 2000 PC 2	0	12.51	242 12907	142 12070	+ # 1	B.	1.1'-/Ethana.1	Culture	10000	IF WI	Bucker Metabolitis Der		

What Our Customers Are Saying...



Prof. Dr. Volker Auwärter, Institute of Forensic Medicine, University of Freiburg "Whenever a more in-depth analysis is required in our laboratory, the TargetScreener is our go-to solution. Providing full scan and bbCID high resolution mass information, also allowing for fully retrospective data evaluation, it is ideally suited for cases dealing with 'general unknown screening'. It is a valuable tool for identifying new psychoactive substances (NPS) and their metabolites, assisting with their structural elucidation and analytical characterization. The TargetScreener also proved to be very useful for comprehensive drug screening in alternative matrices, especially hair samples."



Dr. Anthony Gravell, Natural Resources Wales, UK

"The TargetScreener with the impact II has become our routine solution for target, suspect and unknown screening in diverse matrices such as water, effluents, passive sampling extracts and sediments. We can quickly and efficiently identify pesticides and other chemical pollutants which may have detrimental effects on river ecology; a powerful tool for investigative monitoring under the Water Framework Directive". Benefits of using TargetScreener: "Efficient sample throughput combined with excellent sensitivity, dynamic range and selectivity for LCMS screening of environmental samples using comprehensive mass spectral libraries."



Prof. Nikolaos Thomaidis, Laboratory of Analytical Chemistry, National and Kapodistrian University of Athens, Greece

"TargetScreener is our one-stop solution for our research or routine screening purposes. Either for emerging contaminants in the environment or food contaminants, TargetScreener provides high quality bbCID high resolution MS/MS information, increasing substantially the identification confidence. Both LC-ESI-QTOFMS and GC-APCI-QTOFMS high quality libraries, along with TASQ software enables the quick and reliable identification and quantitative determination of important contaminants in environmental and food matrices, a perfect tool also for routine analysis for food industry. It is an extremely valuable tool for identifying pesticides, pharmaceuticals, illicit drugs and new psychoactive substances (NPS) and their metabolites in sewage epidemiology research projects. Data generated by both LC-ESI- and GC-AP-CI-QTOFMS is also available for fully retrospective data evaluation, making full use of the potential of HRMS general screening for suspects."

For research use only. Not for use in clinical diagnostic procedures.



Bruker Daltonics Inc.

Bremen · Germany Phone +49 (0)421-2205-0 Fax +49 (0)421-2205-103 Billerica, MA · USA Phone +1 (978) 663-3660 Fax +1 (978) 667-5993 Bruker Daltonics is continually improving its products and reserves the right to change specifications without notice. © BDAL 07-2019, 1869077