

Performance Characteristics of the Agilent 1260 Infinity II Bio-Inert LC

Technical Overview

Authors

Sonja Schneider and Uschi Schweikert Agilent Technologies, Inc. Waldbronn, Germany

Introduction

The Agilent 1260 Infinity II Bio-inert LC is the next generation of Agilent Bio-inert LC, specially designed for conditions used in biochromatography (high salt concentrations such as 2 M NaCl, up to 8 M urea, and high and low pH solvents such as 0.5 M NaOH or 0.5 M HCl) by working with a completely inert sample flowpath. All capillaries and fittings throughout the multisampler, multicolumn thermostat, and detectors, are metal-free, and biomolecules come in contact only with ceramics or PEEK.

Design elements in the Agilent 1260 Infinity II Bio-inert Multisampler and Agilent 1260 Infinity II Bio-inert Multicolumn Thermostat (MCT) provide the user with the highest flexibility. Based on the proven technology of the Agilent 1260 Infinity Series liquid chromatography platform, the 1260 Infinity II Bio-inert LC has equivalent performance specifications as the standard 1260 Infinity Bio-inert Quaternary LC¹.

The 1260 Infinity II Bio-inert LC is compatible with standard methods, with a maximum pressure of 600 bar.





Agilent Technologies

The 1260 Infinity II Bio-inert LC offers:

- Flow rate range up to 10 mL/min
- Maximum pressure of 600 bar for UHPLC. Higher pressures allow support of either higher flow rates (more speed) or longer columns (more resolution).
- The Agilent 1260 Infinity II Bio-inert Multisampler is based on a proven flow-through design using a ceramic needle. Further elements are the sample hotel for various sample containers that hold up to eight vial or microtiter plates, the robotics and needle handling routine for shortest injection cycle times, and the multiwash function for lowest carryover.
- An advanced column capacity for up to six columns, with individual precolumn solvent heating in a single MCT. The door provides superior usability with flexible flap positions at 90 or 180°, and it can be removed completely for highest accessibility. The MCT facilitates precise column thermostatting for maximum application flexibility. These performances are possible by Peltier cooling and heating with two independenttemperaturezonesfrom 10degreesbelowambient(minimum 4 °C) to 85 °C. In addition, the MCT can be equipped with a column tag reading option for automatic and trackable column management².

- Agilent 1260 Infinity II LC Diode Array Detector (DAD) WR with bio-inert standard flow cell
- Standard-bore UHPLC and conventionalapplicationsrunon the same system configuration.
- Revolutionary Agilent InfinityLab Quick Connect UHPLC column fittings for dead-volume-free fluidic connections that enable efficient, fast, and convenient column exchange.Inaddition,easy-to-install precolumn Agilent InfinityLab Quick-Connect heat exchangers are available for precolumn solvent heating (Figure 1).

Experimental

The 1260 Infinity II Bio-inert LC that was tested comprised:

- Agilent 1260 Infinity II Bio-inert Pump (G5654A)
- Agilent 1260 Infinity Il Bio-inert Multisampler (G5668A) with sample cooler (Option #100)
- Agilent 1260 Infinity II Multicolumn Thermostat (G7116A) with bio-inert heat exchanger (Option #019)
- Agilent 1260 Infinity II Diode Array DetectorWR(G7115A) with bio-inert flow cell (Option #028)



Figure 1. Agilent InfinityLab Quick Connect fittings and Agilent InfinityLab Quick-Connect heat exchangers.

Pump performance – retention time (RT) precision

Themostimportantparameterinfluencing retention time (RT) precision is pump performance. RT precision was tested with different gradient and isocratic conditions using 4.6 and 2.1 mm id columns. The relative standard deviation (RSD) of RTs for conventional gradient runs was <0.04 %RSD, except for the first peak for n = 7 (Figure 2.) For fast gradients, with a run time of approximately 1 minute, the RSD for RTs was <0.12 %RSD (Figure 3) for n = 7.

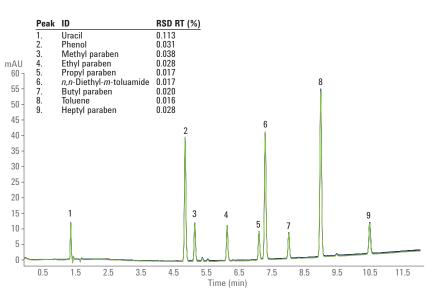
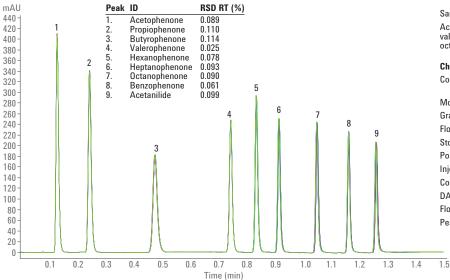


Figure 2. Precision of RTs for conventional gradient runs.



Sample from Sigma-Aldrich: Reversed Phase Test Mix, Order No.: 47641-U 1 × 1 mL (uracil, phenol, *n,n*-diethyl-*m*-toluamide, toluene)

HPLC Gradient System Diagnostic Mix, Order No.: 48271 6 × 1 mL (phenol, methyl paraben, ethyl paraben, propyl paraben, butyl paraben, heptyl paraben, uracil) Sample preparation

Dilute each sample to 5 mL with water/acetonitrile 1:1 Mix the two diluted samples 1:1

Chromatographic co	nditions
Column	Agilent ZORBAX SB C18, 4.6 mm × 150 mm, 5 µm
Mobile phase	A) Water, B) Acetonitrile
Gradient	0 minutes 20 %B, 10 minutes 95 %B
Flow rate	1 mL/min
Stop time	12 minutes
Post time	5 minutes
Injection volume	5 μL
Column temperature	30 °C
DAD	254/4 nm; Ref 400/100 nm
Flow cell	Bio-inert standard flow cell, 10 mm
Peak width	<0.025 minutes (10 Hz)

Sample: RRLC Checkout sample (p/n 5188-6529) Acetophenone, propiophenone, butyrophenone, valerophenone, hexanophenone, heptanophenone, octanophenone, benzophenone, acetanilide

Chromatographic conditions

Column	Agilent Poroshell 120 EC C18, 2.1 mm × 50 mm, 2.7 μm
Nobile phase	A) Water, B) Acetonitrile
Gradient	0 minutes 30 %B - 1 minute 95 %B
low rate	2 mL/min
Stop time	1.5 minutes
Post time	1 minute
njection volume	1 μL
Column temperature	50 °C
DAD	245/10 nm; Ref 360/100 nm
Flow cell	Bio-inert standard flow cell, 10 mm
Peak width	<0.00625 minutes (40 Hz)

Figure 3. Precision of RTs for fast gradient runs.

Figure 4 shows conventional isocratic conditions with an RT precision of <0.06 %RSD for n = 7.

Comparison of an Agilent 1260 Infinity Bio-inert Quaternary LC and an Agilent 1260 Infinity II Bio-inert LC – step gradient

Tracer experiments are frequently used to verify the solvent mixing ripple at different gradient mixtures to evaluate pumpperformance.Figure 5 shows a step gradient from 0 to 100 % in 10 % steps with caffeine as the tracer compound. An overlay of step gradients generated with the 1260 Infinity Bio-inert Quaternary LC and the 1260 Infinity II Bio-inert LC is shown. The performance of both systems ishighly comparable regarding the mixing properties of the pump.

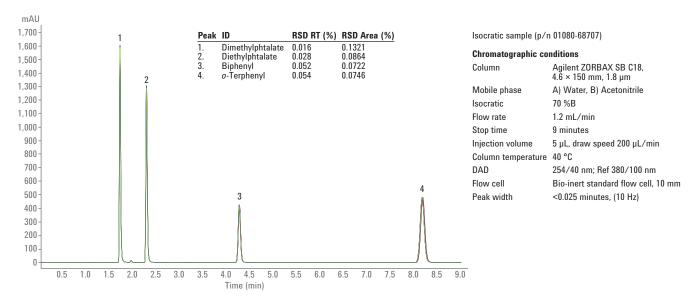


Figure 4. RT precision for conventional isocratic runs.

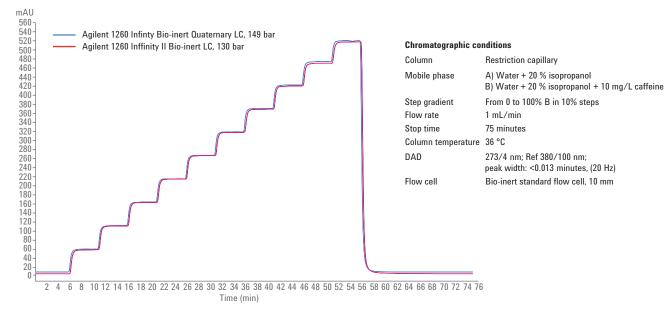


Figure 5. Overlay of step gradients. Agilent 1260 Infinity Bio-inert Quaternary LC and an Agilent 1260 Infinity II Bio-inert LC.

Low backpressure application – protein separation by size exclusion chromatography (SEC) at 21 bar

Low backpressure applications, commonly used in protein analysis, were tested with the 1260 Infinity II Bio-inert LC to prove pressure stability and precision of RT with the 600 bar system. High precision of RTs was obtained (RSD of <0.045 %, n = 5). Figure 6 shows a separation of bovine serum albumin (BSA) from its dimer using an SEC column with a low backpressure, resulting in a total system pressure of 21 bar. Injector performance – area precision

Precise injection is mandatory for good quantitative results in liquid chromatography. The 1260 Infinity II Bio-inert Multisampler can inject precisely over an injection range of 0.5 to 100 μ L. Figure 7 shows an example chromatogram for an injection volume of 1 μ L. The RSD was <0.37 % for n = 7. The RSD for an injection volume of 0.5 μ L was <0.42 % for n = 7.

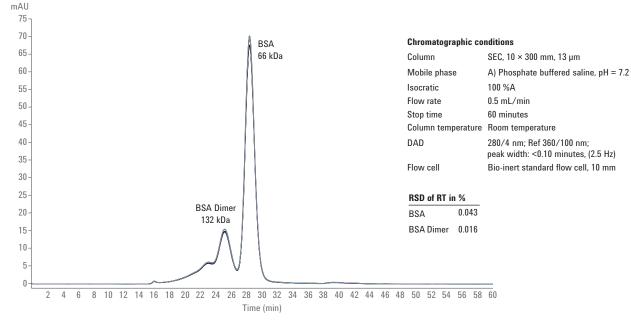


Figure 6. Low backpressure application: separation of bovine serum albumin (BSA) at 21 bar.

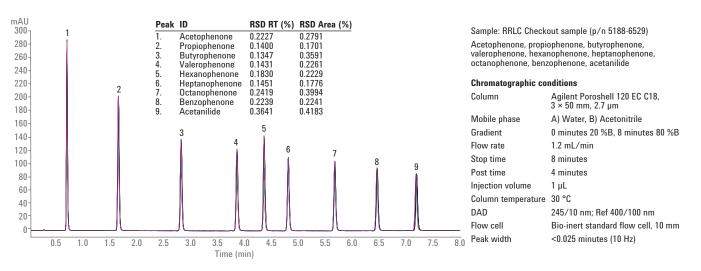


Figure 7. Area precision for conventional gradient runs for 1 and 0.5 $\mu L.$

Figure 8 shows an example chromatogramfor an injection volume of 5 μ L. The RSD is <0.14 % for n = 7.

The injector settings are important for optimum precision of areas. If the highest precision is needed, the draw speed of the injector should be set to lower values, especially if large volumes or highly viscous samples are injected. It is important to avoid solvent evaporation out of the sample vials, and decomposition problems using a cooled autosampler.

Injector performance - carryover

For the injection, the draw speed was set to $20 \ \mu$ L/min, and an exterior needle wash for 10 seconds was used (Figure 9). No carryover was detected for the conditions used. After a 1,000-ng sample injection, unadulterated solvent was injected.

Recommendations for carryover and cleaning procedures

Flush port wash solvent must always be installed and used. The solvent chosen should be able to dissolve the sample compounds. It is highly recommended to reconnect the capillary connections from time to time to prevent cavities, which can lead to enhanced carryover.

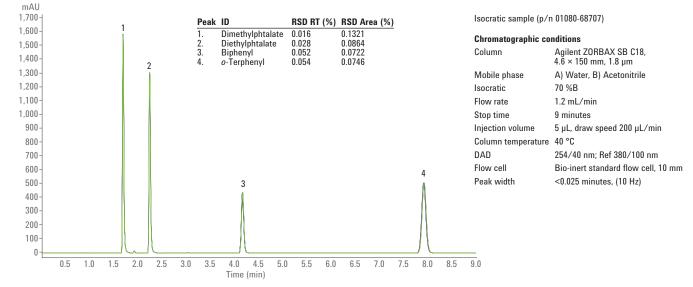
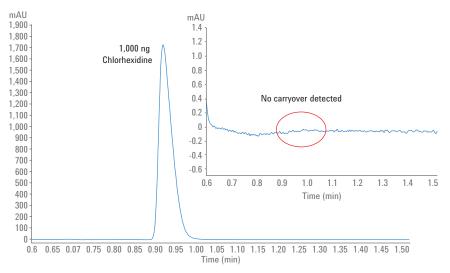


Figure 8. Area precision for isocratic runs with 5 µL injection volume.



Sample: Chlorhexidine 1 mg/mL dissolved in 0.1 % TFA in H₂O₄₄

Chromatographic conditions

Column	Agilent Poroshell 120 EC C18, 4.6 mm × 50 mm
Mobile phase	A) 0.1 % TFA in in H_2O_{dd} B) 0.1 % TFA in Acetonitrile
Isocratic	40 %B
Flow rate	0.6 mL/min
Stop time	2.5 minutes
Injection volume	1 μL , draw speed 20 $\mu L/min$ 10-second needle wash (exterior)
Column temperature	50 °C
DAD	254/4 nm; Ref 360/100 nm
Flow cell	Bio-inert standard flow cell, 10 mm
Peak width	<0.0125 minutes, (20 Hz)

Figure 9. No carryover was detected after injection of 1,000 ng chlorhexidine.

Injector performance – injection volume linearity

Injection volume linearity was tested using caffeine standards. All injection volumes contained 781.26 ng of caffeine. As a result, the injection volume was varied, but the injected amount always remained the same (Figure 10). The peak heights and areas should be the same for all injection volumes. The experiments showed that all areas were within 1.45 % RSD over the complete injection volume range of 0.78 to 100 μL for n = 5.

Performance of the Agilent 1260 Infinity II DAD WR

The 1260 Infinity II DADWide Wavelength Range (WR) with the bio-inert standard flow cell is recommended for all common applications.



Linearity was tested using caffeine standards from 1.5 to 1,600 ng injected with n = 5. Good linearity was obtained at this concentration range. The coefficient of correlation was 0.99995. The response factors were within the 5 % error range over an absorbance range of 1.7 to 2,536 mAU (Figure 11).

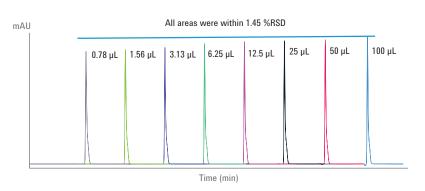


Figure 10. Injection volume linearity from 0.78 up to 100 µL; injected amount was always the same.

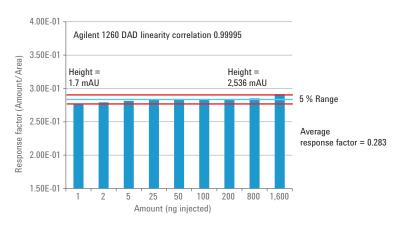


Figure 11. Linearity of the Agilent 1260 Infinity II DAD WR with bio-inert flow cell.

Sample: Caffeine 1 mg/mL, 7 times 1:2 diluted

Chromatographic conditions Column Agilent ZORBAX Eclipse Plus C18,

oolaliin	4.6 × 100 mm, 1.8 μm
Mobile phase	A) Water, B) Acetonitrile
Isocratic	30 %B
Flow rate	0.8 mL/min
Stop time	2.5 minutes
Injection volume	0.78 to 100 μL draw speed 50 $\mu L/min$
Column temperature	50 °C
DAD	254/4 nm; Ref 380/80 nm
Flow cell	Bio-inert standard flow cell, 10 mm
Peak width	<0.0125 minutes, (20 Hz)

Sample: Enterprise Edition Caffeine Extended Standards Kit

Chromatographic conditions

Column	Agilent Poroshell 120 EC C18, 3.0 × 50 mm, 1.9 μm
Mobile phase	A) Water, B) Acetonitrile
Isocratic	10 %B
Flow rate	0.8 mL/min
Stop time	2.5 minutes
Injection volume	1 μL, 2 μL (1,600 ng)
Column temperature	30 °C
DAD	273/10 nm; Ref 380/100 nm
Flow cell	Universal bio-inert standard flow cell, 10 mm
Peak width	<0.0125 minutes, (20 Hz)

Multicolumn thermostat – comparison of standard and bio-inert heat exchangers

The column temperature regulation using the bio-inert heat exchanger was compared to the standard (stainless steel) heat exchanger in the MCT. Samples were sensitive to temperature changes regarding RT (sulfa drugs: sulfadiazine,sulfathiazole,sulfamerazine, and sulfamethazine). With the change of solvent temperature, component B (sulfathiazole) changed position within the order of eluted components during the isocratic run. At 10 °C, component B eluted at the third position, whereas at 30 °C and above it eluted at the second position using the standard heat exchanger (Figure 12).

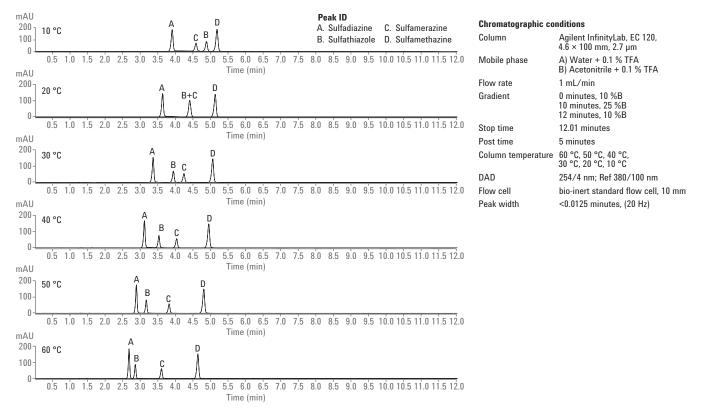


Figure 12. Thermosensitive sulfa drugs, with column temperature regulated through the standard heat exchanger.

Using the bio-inert heat exchanger, no major differences have been seen regarding RT changes (Figure 13). Table 1 shows the relative RT of sulfathiazole (component B) referred to sulfamerazine (component C) with n = 3. Both heat exchangers are highly comparable.

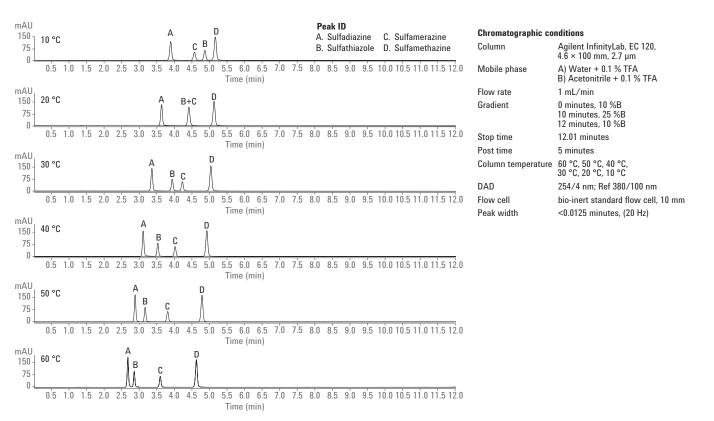


Figure 13. Thermosensitive sulfa drugs, with column temperature regulated through the bio-inert heat exchanger.

Table 1. Comparison of standard and bio-inert heat exchanger.

Relative RT of sulfathiazole (component B) referred to sulfamerazine (component C)								
Standard heat exchanger -18	0	+18	+30	+39	+45			
Bio-inert heat exchanger –18	0	+17	+30	+39	+44			

Conclusions

The performance of the Agilent 1260 Infinity II Bio-inert LC meets the requirements of modern analytical liquid chromatography. The performance is highly comparable with the Agilent 1260 Infinity Bio-inert Quaternary LC. The 1260 Infinity II Bio-inert LC is well suited for 4.6, 3.0, and 2.1 mm id columns, and can be used for conventional HPLC and UHPLC on columns packed with 1.8 µm particles. Precision of RTs for conventional LC is typically <0.04 % RSD. The precision for peak areas is typically <0.14 % for injection volumes >5 µL. No carryover was detected after 1,000 ng chlorhexidine injection.

The Agilent 1260 Infinity II DAD WR with a Bio-inert standard flow cell is recommended for all common applications. It is especially well suited for bio-analytical applications, for example, protein analysis using ion exchange chromatography (IEX) or size exclusion/gel filtration (SEC). Low-pressure applications around 21 bar, commonly used in protein analysis and analytical scale preparative LC, showed high RT precision.

References

- 1. Schneider, S. Performance characteristics of the 1260 Infinity Bio-inert Quaternary LC System, Agilent Technologies Technical Overview, publication number 5990-9194EN, 2011.
- 2. Agilent 1260 Infinity Bio-inert Quaternary LC, Features, Technical Details, Applications, and Specifications, Agilent Technologies Data Sheet, publication number 5990-6129EN, 2012.

www.agilent.com/chem

This information is subject to change without notice.

© Agilent Technologies, Inc., 2017 Published in the USA, May 1, 2017 5991-7980EN



Agilent Technologies