# Zafirlukast in Human Plasma Using Retain AX and Accucore RP-MS Column

Jamil Ali, Thermo Fisher Scientific, Runcorn, Cheshire, UK

# **Key Words**

- Asthma drug
- Zafirlukast
- Accolate
- Retain AX
- Bioanalysis
- Glybenclamide

## **Abstract**

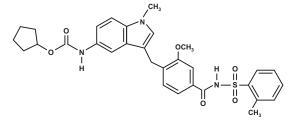
A fast HPLC method and an extraction method for zafirlukast from human plasma has been developed using a Thermo Scientific Accucore RP-MS column and a Retain AX SPE well plate. The sample preparation was fast, reproducible and accurate. The chromatographic method provide a run time of less than 3 minutes.

#### Introduction

Accucore<sup>TM</sup> HPLC columns use Core Enhanced Technology<sup>TM</sup> to facilitate fast and high efficiency separations. The 2.6μm diameter particles are not totally porous, but rather have a solid core and a porous outer layer. The optimised phase bonding creates a series of high coverage, robust phases. Accucore RP-MS uses an optimized alkyl chain length for more effective coverage of the silica surface. This coverage results in a significant reduction in secondary interactions and thus highly efficient peaks with very low tailing. The tightly controlled 2.6μm diameter of Accucore particles results in much lower backpressures than typically seen with sub-2μm materials.

HyperSep Retain AX is a high capacity polymeric anion exchange SPE material with high purity, highly porous polystyrene DVB material partially modified with quaternary amine functional group. Retain AX provides exceptionally high and consistent recoveries and is stable at pH 0 to 14.

Zafirlukast (trade name Accolate) is a leukotriene inhibitor and is used for chronic treatment of asthma. Leukotriene is a chemical released in an asthmatic's body when an allergen such as pollen is inhaled, which causes a swelling in the lungs and tightening of the muscle of airways. Zafirlukast is typically dosed at 10-20 mg tablet daily. A C<sub>max</sub> value of 326 ng/mL has been reported following 20 mg oral dose administration to an adult male volunteer <sup>1, 2, 3</sup>. In this application the extraction and quantification of zafirlukast in human plasma are demonstrated.





## **Experimental Details**

Chemicals and Reagents	Part Number
Fisher Scientific HPLC grade Water	W/0106/17
Fisher Scientific LC-MS grade Water	W/0112/17
Fisher Scientific HPLC grade Methanol	M/4056/17
Fisher Scientific LC-MS grade Methanol	M/4062/17
Fisher Scientific LC-MS grade Acetonitrile	A/0638/17
Zafirlukast (Sigma Aldrich)	Z4152
Glybenclamide (Sigma Aldrich)	G2539
Fisher Scientific Formic Acid	F/1900/PB08

Sample Handling Equipment	Part Number
Fisher Scientific Finn pipettes	9402151, 02-707-408, 02-707-423
96-well manifold	60103-351
30 mg Retain AX 96-well plates	60303-407
Thermo Fisher Scientific Ultra Vap	CLS-229070

#### Sample and Calibration Preparation

Compound(s):	Zafirlukast and glybenclamide (IS)
Matrix:	Human Plasma (SeraLab, part PLHI-123-H)
Stock Solution:	1000 µg/mL stock solutions of zafirlukast were prepared in LC-MS grade acetonitrile. From 1000
	μg/ml glybenclamide solution made in LC-MS grade acetonitrile, a concentration of 6.0 μg/mL
	internal standard stock solution was prepared by diluting 6 µL with 994 µL LC-MS grade
	acetonitrile + 5% ammonia solution.
	Calibration standards: S1-S6 calibration

standards were prepared (Table 1). 180  $\mu$ L of plasma was spiked with 10  $\mu$ L internal standards and 10  $\mu$ l of the appropriate zafirlukast spiking solution to provide the calibration standards.



Standard	Zafirlukast Concentration in plasma (ng/mL)	Spiking solution conc (ng/mL)	Take from spike solution	Amount to Spike (µL)	Acetonitrile + 5% Ammonia solution added (µL)
S6	500	10000	Stock (1 mg/mL)	50.00	4950.00
S5	500	10000	Stock	50.00	4950.00
S4	400	8000	S6	800.00	200.00
S3	200	4000	S6	400.00	600.00
S2	100	2000	S6	200.00	800.00
S1	50	1000	6 μg/mL	200.00	1000.00

Table 1: Preparation of spiking solution

Single level accuracy check: 5 replicates were extracted and analyzed at 200 ng/mL, to indicate accuracy and precision at this level.

Solid Phase Extraction	1	Part Number
SPE product:	30 mg Retain AX 96-well Plates	60303-407
Conditioning stage:	500 μL acetonitrile	
Equilibration stage:	500 μL water	
Load:	200 μL plasma (spiked with zafirlu	kast and IS)
Wash 1:	500 μL water	
Wash 2:	500 μL acetonitrile	
Elute:	500 µL acetonitrile with 5% form	nic acid solution
	an UltraVap™ and reconstituted in constituted solutions were sonicate pectrometry.	

Chromatographic Con	ditions		Part Number	
Instrumentation:	Thermo Scientific Accela 600 with Open Auto Sampler			
Column:	Accucore RP-MS 2.6 μm, 50 x 2.1 mm		17626-052130	
Guard column:	Accucore RP-MS 2.6 μm, 10 x2.1 mm		17626-012105	
Guard holder:			852-00	
Mobile phase:	A: water (LC	C-MS grade) + 0.1%	6 formic acid	
	B: methanol (LC-MS grade) + 0.1% formic ac			
	T/min	% A	%B	
	0.00	35.00	65.00	
	2.00	0.00	100.0	
	2.02	35.00	65.00	
	3.00	35.00	65.00	
Flow rate:	0.60 mL/mir	1		
Column temperature:	25 °C			
Injection details:	5 μL			
Injection wash solvent:	water/meth	anol (10:90 v/v)		
MS Conditions				
Instrumentation:	Thermo Scie	entific TSQ Vantage	 e	

Ionization conditions	HESI
Polarity	Positive
Spray voltage (V)	3500
Vaporizer temp (°C)	450
Sheath gas pressure (Arb)	40
Aux gas pressure (Arb)	30
Capillary temp (°C)	270
Collision pressure (mTorr)	1.5
Scan time (s)	0.500
Q1 (FWHM)	0.70
Q3 (FWHM)	0.70

Table 2: TSQ Vantage<sup>™</sup> conditions

Compound	Zafirlukast	Glybenclamide
Parent (m/z)	574.32	492.24
Products (m/z)	462.24	367.147
Collision energy (V)	32	30
S-lens	178	153

Table 3: Compound transition details

# **Data Processing**

Software:	Thermo Scientific LC QUAN

#### Results

The dynamic range was shown to be linear between 50 and 500 ng/mL with a r² (goodness of fit ) of 0.9903 (Figure 2). QC samples were run in replicate (n= 5) at a mid range concentration of 200 ng/mL and the precision for these calculated to be 4.2% (Table 2). The calculated recovery was 85%.

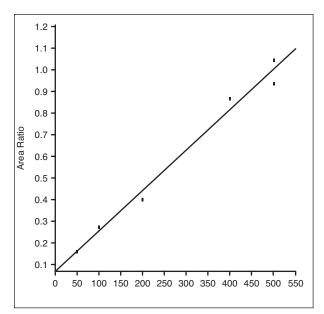


Figure 2: Extracted calibration line

Single level Standards	Actual Amount /ng.ml <sup>-1</sup>	Calculated Amount /ng.ml <sup>-1</sup>	Accuracy
1	200	223.37	111.68%
2	200	216.21	108.10%
3	200	218.76	109.38%
4	200	210.32	105.16%
5	200	200.16	100.08%
Mean	200	213.76	106.02%
RSD		4.19%	

Table 4: Determination of zafirlukast in spiked plasma samples using an internal standard

## **Conclusions**

Retain AX SPE cartridges and Accucore RP-MS HPLC column can be used to extract and quantify zafirlukast from human plasma. The extracts were clean and showed no carry over. In this application we demonstrated that:

- Accucore RP-MS column can be used to analyze and quantify zafirlukast in less than 2 minutes
- Good method accuracy and precision was achieved
- Hypersep Retain AX gives good recovery of Zafirlukast
- Hypersep Retain AX is effective in removing endogenous interferences from a plasma matrix

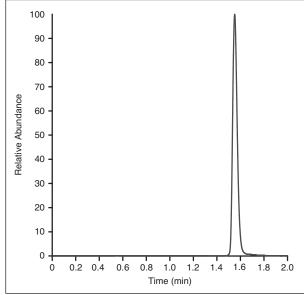


Figure 3: Chromatogram of zafirlukast in extracted human plasma

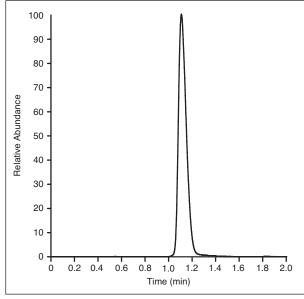


Figure 4: Chromatogram of glybenclamide (IS)

#### References

[1] Drug Information, http://www.drugs.com/mtm/zafirlukast.html, Dated 24/11/2011

[2] The Internet Drug Index, http://www.rxlist.com/accolate-drug.htm, Dated 24/11/2011

[3] FDA, US Food and Drug Administration http://www.fda.gov/Safety/MedWatch/SafetyInformation/SafetyAlertsforHumanMedicalProducts/ucm166246.htm, Dated 29/11/2011 In addition to these offices, Thermo Fisher Scientific maintains a network of representative organizations throughout the world.

North America USA and Canada +1 800 332 3331

Europe France +33 (0)1 60 92 48 34

Germany +49 (0) 2423 9431 -20

**United Kingdom** +44 1928 534110

Asia Japan +81 3 5826 1615

**China** +86-21-68654588 or +86-10-84193588 800-810-5118

India +91-22-6742 9494

Thermo Fisher Scientific Australia Pty Ltd 1300 735 292 (free ca

Thermo Fisher Scientific New Zealand Ltd 0800 933 966 (free call domestic)

**All Other Enquiries** +44 (0) 1928 534 050

Technical Support

North America 800 332 3331

Outside North America +44 (0) 1928 534 440

www. thermoscientific.com/chromatography

© 2012 Thermo Fisher Scientific Inc. All rights reserved. All trademarks are the property of Thermo Fisher Scientific Inc. and its subsidiaries.

Specifications, terms and pricing are subject to change. Not all products are available in all countries. Please consult your local sales representative for details.

Thermo