

advanced chromatography software

Clarity 8.3 WHAT'S NEW

P054/80A 04/2020

What is new in Clarity 8.3?

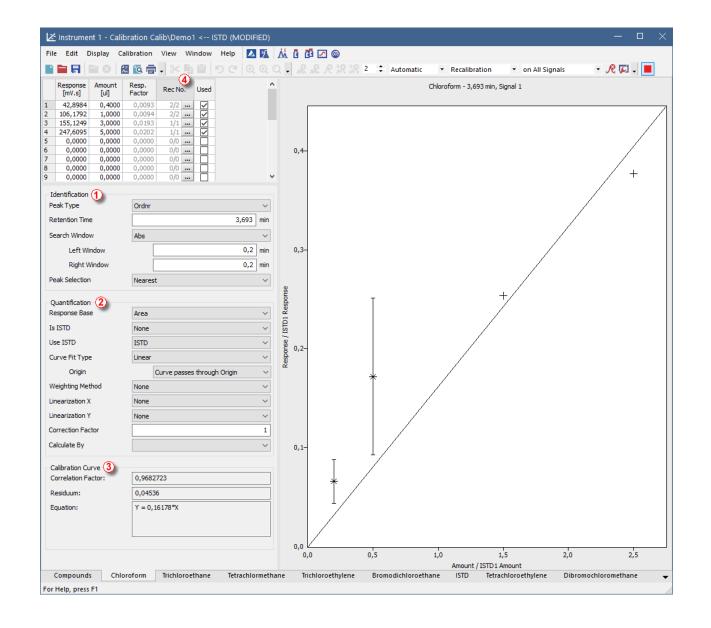
- Method versioning
- Redesigned tab of a specific compound in **Calibration**
- New icons and groups in Audit Trail
- Improvements in the **MS** extension
- New and updated control modules

WHAT'S NEW \rightarrow METHOD SETUP

Method Setup Demo	l - #1; 30.03.2020 9:30:12						- 0	×		
New Open		t setup Au	Judit trail	Send metho e-mail	d by	? Help				
Common for all detecto Method Description	rs									
CKW 21.06.04			Enable Autost							
Column	Optima 624		Run Time:							
Mobile Phase	Stickstoff 1.7 [rein]									
Flow Rate	90 ml/min	📄 Select N	Aethod - C:\	Clarity83\Data	Files\DEN	101				×
Pressure	1,2 bar	Look In:	Look In: DEMO1							
Detection	ECD	Name 🔺			Size	Туре	Created	Last C	hange	
Temperature	45 °C - 5 min, 8 °C/min, 125 °C	Calib				File folder File folder	30.03.2020 7:55 30.03.2020 7:55		2020 7:55	
remperature		📝 Demo 1.			719 kB	MET Chromato			2020 9:46	
Note		_ Ethanol	in blood.met		147 kB	MET Chromato	27.03.2020 23:08	27.03.	2020 23:08	
Event Table Measur	rement Acquisition Integration	File Name:	Demo1.met	t					ОК	
		File Type:	Method files	s (*.met)				\sim	Cance	al
G OK Cano	e	Version:	#4; 30.03.2020 9:46:43					~		
		Created By: Description:	Administrato CKW 21.06.0							

- Info about method version and last save is displayed in the header
- After each save, the version is incremented
- Previous versions can be opened from the File Open dialog

\square WHAT'S NEW \rightarrow CALIBRATION



Compound parameters are
rearranged into groups –
Identification (1), Quantification
(2) and Calibration Curve (3)

Rec No. (4) column displays both used and total recalibrations on the respective level

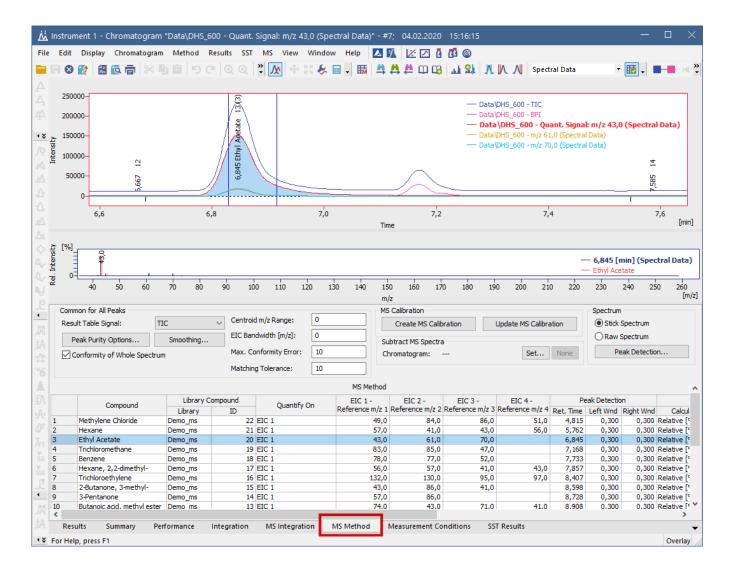
	d		r	£ -						
	OK	Time		Group	Severity	User Name	Instrument	Area	Description	Info
5	ok	10.03.2020 13:08:57		File		Administrator	Instrument 1	Files	Open File C:\Clarity83\DataFiles\Common\TC_CompoundsAll.sty	Clarity 8.3.0.103 Ft
i	ok	10.03.2020 13:09:03		File		Administrator	Instrument 1	Files	Open File C:\Clarity83\DataFiles\Work1\Calib\test-cal1met.cal	Clarity 8.3.0.103 Ft
	ok	10.03.2020 13:09:03		File		Administrator	Instrument 1	Files	Open File C:\Clarity83\DataFiles\Work1\Calib\test-cal1met.cal	Clarity 8.3.0.103 Ft
	ok	10.03.2020 13:09:05		Info			System	Messages	Cal.met does not match current instrument configuration. To use thi	Clarity 8.3.0.103 Ft
		10.03.2020 13:09:05		Method					C:\Clarity83\DataFiles\Work1\Cal.met - Calculation: Integration Alg	Clarity 8.3.0.103 Ft
	ok	10.03.2020 13:09:05	_	File		Administrator	Instrument 1	Files	Reload File C:\Clarity83\DataFiles\Work1\Cal.met - #1; 14.05.201	Clarity 8.3.0.103 Ft
	ok	10.03.2020 13:09:05	Ý	Method		Administrator		Method Ch		Clarity 8.3.0.103 Ft
	ok	10.03.2020 13:09:05	Ý	Method		Administrator	Instrument 1	Method Ch	C:\Clarity83\DataFiles\Work1\Cal.met - Method adapted - This meth	Clarity 8.3.0.103 Ft
	ok	10.03.2020 13:09:05		File		Administrator	Instrument 1	Files	Open File C:\Clarity83\DataFiles\Work1\Calib\test-cal1met.cal	Clarity 8.3.0.103 Ft
	ok	10.03.2020 13:09:07		File		Administrator	Instrument 1	Files	Save File C:\Clarity83\DataFiles\Work1\Cal.met - #1; 10.03.2020	Clarity 8.3.0.103 Ft
	ok	10.03.2020 13:09:08	~	Acquisition		Administrator	Instrument 1	Detector	DEMO - 1: Method sent to sub-device.	Clarity 8.3.0.103 Ft
	ok	10.03.2020 13:09:08		File		Administrator	Instrument 1	Files	Open File C:\Clarity83\DataFiles\Work1\Calib\test-cal1met.cal	Clarity 8.3.0.103 Ft
	ok	10.03.2020 13:09:08		File		Administrator	Instrument 1	Files	Open File C:\Clarity83\DataFiles\Work1\Calib\test-cal1met.cal	Clarity 8.3.0.103 Ft
	ok	10.03.2020 13:09:08		Acquisition		Administrator	Instrument 1	Auxiliary	Virtual Digital Input Output Loop In-Out 1: Method sent to sub-device.	Clarity 8.3.0.103 Ft
	ok	10.03.2020 13:09:08	~	Acquisition		Administrator	Instrument 1	Acquisition	Method 'C:\Clarity83\DataFiles\Work1\Cal.met - #1; 10.03.2020	Clarity 8.3.0.103 Ft
	ok	10.03.2020 13:09:09		File		Administrator	Instrument 1	Files	Open File C:\Clarity83\DataFiles\Work1\Calib\test-cal1met.cal	Clarity 8.3.0.103 Ft
	ok	10.03.2020 13:09:09		File		Administrator	Instrument 1	Files	Open File C:\Clarity83\DataFiles\Work1\Calib\test-cal1met.cal	Clarity 8.3.0.103 Ft
	ok	10.03.2020 13:09:18		File		Administrator	Instrument 1	Files	Open File C:\Clarity83\DataFiles\Work1\Default1.met - #4; 10.03	Clarity 8.3.0.103 Ft
	ok	10.03.2020 13:09:18	0	Info	A		System	Messages	Calibration file must be defined in method Default1 for successful re	Clarity 8.3.0.103 Fl
	ok	10.03.2020 13:09:28		File		Administrator	Instrument 1	Files	Open File C:\Clarity83\DataFiles\Work1\Default1.met - #4; 10.03	Clarity 8.3.0.103 Ft
	ok	10.03.2020 13:09:28		File		Administrator	Instrument 1	Files	Open File C:\Clarity83\DataFiles\Work1\Default1.met - #4; 10.03	Clarity 8.3.0.103 Ft
	ok	10.03.2020 13:09:28	~	Acquisition		Administrator	Instrument 1	Detector	DEMO - 1: Method sent to sub-device.	Clarity 8.3.0.103 Ft
	ok	10.03.2020 13:09:28	~	Acquisition		Administrator	Instrument 1	Auxiliary	Virtual Digital Input Output Loop In-Out 1: Method sent to sub-device.	Clarity 8.3.0.103 Ft
	ok	10.03.2020 13:09:28	~	Acquisition		Administrator	Instrument 1	Acquisition	Method 'C:\Clarity83\DataFiles\Work1\Default1.met - #4; 10.03.2	Clarity 8.3.0.103 Ft
	ok	10.03.2020 13:09:29	►	Start		Administrator	Instrument 1	Acquisition	Ready - Ready to start run: Acquisition was started by user	Clarity 8.3.0.103 Ft
	ok	10.03.2020 13:09:32		Stop		Administrator	Instrument 1	Acquisition	Acquisition was stopped by detection of stop of all detectors	Clarity 8.3.0.103 Fl
	ok	10.03.2020 13:09:32	0	Info			System	Messages	Do you want to abort running analysis? OK	Clarity 8.3.0.103 Ft
	ok	10.03.2020 13:09:32	~	Acquisition		Administrator	Instrument 1	Acquisition	Running - Acquisition running: Instrument was aborted by user	Clarity 8.3.0.103 Ft
	ok	10.03.2020 13:09:46		File		Administrator	Instrument 1	Files	Save File C:\Clarity83\DataFiles\Projects\WORK1.prj As C:\Clarity8	Clarity 8.3.0.103 Fl
	ok	10.03.2020 13:09:46	0	Info			System	Messages	Changing project requires to restart instrument. (You will be prompt	Clarity 8.3.0.103 Fl
	ok	10.03.2020 13:09:46	0	Info			System	Messages	Cannot open C:\Clarity83\DataFiles\Projects\WORK1.prj An unkno	Clarity 8.3.0.103 Fl
	ok	10.03.2020 13:09:46	0	Info			System	Messages	Do you want to copy all files from the previous project to the new o	Clarity 8.3.0.103 Ft
	ok	10.03.2020 13:09:46		File		Administrator	Instrument 1	Files	Save File C:\Clarity83\DataFiles\PROJECTS\WorkX.prj	Clarity 8.3.0.103 Fl
	ok	10.03.2020 13:09:54		File		Administrator	Instrument 1	Files	Open File C: \Clarity83\DataFiles\PROJECTS\WorkX.prj	Clarity 8.3.0.103 Ft
	ok	10.03.2020 13:09:55	0	Info			System	Messages	Changing project requires to restart instrument. (You will be prompt	Clarity 8.3.0.103 Ft
	ok	10.03.2020 13:09:56	0	Info			System	Messages	ISTDChromatogram.prm has been changed. Save before closing? NO	Clarity 8.3.0.103 Ft
	ok	10.03.2020 13:09:56	/			Administrator	Instrument 1	Calibration	Noname.cal - Calibration has been discarded.	Clarity 8.3.0.103 Ft
	ok	10.03.2020 13:09:56		File		Administrator	Instrument 1	Chromatog	C:\Clarity83\DataFiles\Work1\Data\ISTDChromatogram.prm - Close	Clarity 8.3.0.103 Fl
	ok	10.03.2020 13:09:57		File		Administrator	Instrument 1	Files	Save File C:\Clarity83\DataFiles\Projects\WORK1.prj	Clarity 8.3.0.103 Ft
	ok	10.03.2020 13:09:57		File		Administrator	Instrument 1	Files	Open File C:\Clarity83\DataFiles\Projects\WorkX.prj	Clarity 8.3.0.103 Ft
	ok	10.03.2020 13:09:59		File		Administrator	Instrument 1	Files	Open File C:\Clarity83\DataFiles\Common\TourDeClarity.sty	Clarity 8.3.0.103 Ft
	ok	10.03.2020 13:09:59	1	Calibration		Administrator	Instrument 1	Calibration	Noname.cal - Calibration has been created.	Clarity 8.3.0.103 Ft
	ok	10.03.2020 13:10:00		File		Administrator	Instrument 1	Files	Open File C:\Clarity83\DataFiles\Common\TC_CompoundsAll.sty	Clarity 8.3.0.103 Ft
	ok	10.03.2020 13:10:45	h	File		Administrator	Instrument 1	Files	Open File C:\Clarity83\DataFiles\PROJECTS\WORK1.prj	Clarity 8.3.0.103 Ft

New columns **Group** and **Severity**

New **Group icons**

Prepared ground for filtering options in some future version

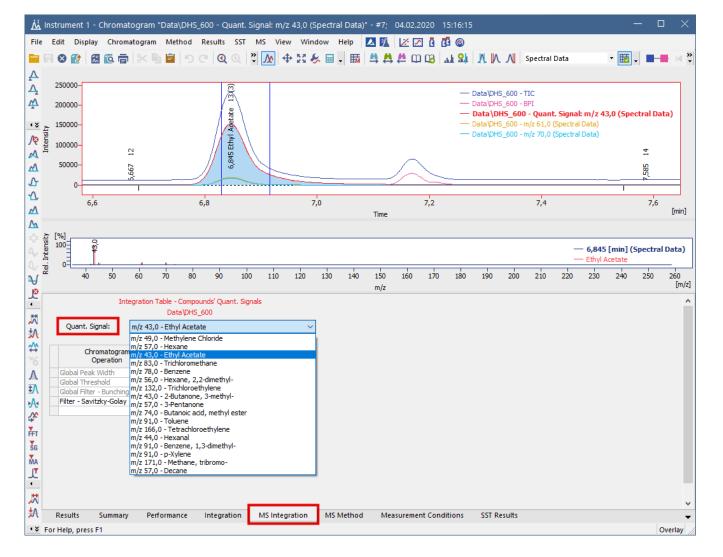
\square WHAT'S NEW \rightarrow EXTENSION MS \rightarrow CHROMATOGRAM



MS Method tab is now faster accesible

MS Method tab is on the same level such as Results tab (previously it was hidden on the Measurement Conditions tab)

\square WHAT'S NEW \rightarrow EXTENSION MS \rightarrow CHROMATOGRAM



MS Integration tab is now independent tab of Integration tab

It allows to integrate only MS Quantification signals

New control modules

- Agilent 8860, 8890 and Intuvo 9000 GC
- ► JASCO FP-4020/4025 detector
- Young In Chromass ChroZen GC
- ... many control modules have been updated





SMART SOLUTION FOR LABORATORIES

...THANK YOU FOR YOUR TIME



SUPPORT@DATAAPEX.COM WWW.DATAAPEX.COM