
Thermo Scientific Q Exactive Plus Orbitrap LC-MS/MS System

Characterize, quantify and confirm with unmatched confidence

- Advanced quadrupole technology (AQT) for superior precursor isolation
- Advanced active beam guide for greater sensitivity and maximum robustness
- Multiple approaches to quantitation including selected ion monitoring (SIM), parallel reaction monitoring (PRM), and data-independent acquisition (DIA)
- Routine ppm mass accuracy
- Resolving power of up to 140,000 (FWHM) at m/z 200 with optional enhanced resolution to 280,000 (FWHM) at m/z 200
- Higher-energy collisional dissociation (HCD) fragmentation
- Enhanced analysis of native proteins and protein complexes with optional intact protein mode





The Thermo Scientific™ Q Exactive™ Plus benchtop LC-MS/MS combines high-performance quadrupole precursor selection with high-resolution, accurate-mass (HR/AM) Orbitrap™ detection to deliver high performance and tremendous versatility. It takes Quanfirmation™ to a new level, making it possible to characterize, quantify, and confirm in a single analysis with a single instrument.

Technical enhancements to the original Q Exactive instrument maximize performance and reliability for large- and small-molecule applications. Advanced

quadrupole technology optimizes precursor selection and transmission, improving quantitation of low-abundance ions in the most complex matrices. Sophisticated parallel reaction monitoring and data-independent analysis provide reproducible quantitation results while delivering complete qualitative confidence. An optional intact protein mode enhances analysis of intact proteins through sophisticated ion beam control and easy collision pressure adjustment, while optional 280,000 maximum resolving power ensures superior ID confidence in top-down and lipidomics applications.



Hardware Specification

Thermo Scientific Ion Max API Source

- H-ESI II probe with dual desolvation zone technology
- · Enhanced sensitivity and ruggedness
- Sweep gas reduces chemical noise
- 60° interchangeable ion probe orientation
- Removable metal ion transfer capillary provides vent-free maintenance

Ion Optics

- RF lens stacked-ring radio frequency (RF) ion guide captures and efficiently focuses the ions into a tight beam. Large variable spacing between electrodes allows for better pumping efficiency and improved ruggedness.
- Advanced axial beam guide (AABG)
 with prefiltering and second-generation
 axial field bent flatapole ion guide
 reduces noise by preventing neutrals
 and high-velocity clusters from entering
 the quadrupole

Quadrupole Mass Filter

- Advanced quadrupole technology (AQT) featuring a segmented Thermo Scientific™ HyperQuad™ mass filter provides increased ion transmission and superior isolation window shape
- Variable precursor isolation width selection from 0.4 Da to full mass range

Vacuum System

- Differentially pumped vacuum system with final vacuum <1 × 10⁻⁹ mbar
- Two split-flow turbomolecular pumps and one rotary vane pump
- Seven vacuum regions

Orbitrap Mass Analyzer

- Nitrogen-filled C-Trap
- Highly efficient ion transfer to Orbitrap mass analyzer
- · Straight multipole collision cell for HCD
- Orbitrap mass analyzer with 5 kV central electrode voltage
- · Low-noise image current preamplifier
- 16-bit signal digitalization

Data Acquisition

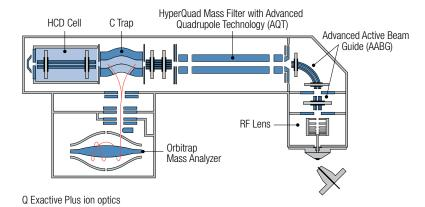
- Ultrafast real-time data acquisition and instrument control system
- Fully automated calibration via instrument control software
- · Automatic gain control

Decelulas neuros	140,000 @
Resolving power	140,000 @ <i>m/z</i> 200
Optional	280,000 @ m/z 200
Mass range	50 to 6,000 <i>m/z</i>
Scan rate*	Up to 12 Hz at resolution setting of 17,500 @ <i>m/z</i> 200
Mass accuracy *	Internal: <1 ppm RMS External: <3 ppm RMS
Sensitivity	Full MS: 500 fg buspirone on column S/N 100:1 SIM: 30 fg buspirone on column S/N 100:1
Dynamic range	>5000:1
Polarity switching	One full cycle in <1 sec (one full positive mode scan and one full negative mode scan at a resolution setting of 35,000)
Multiplexity	Up to 10 precursors/scan
Analog inputs	One (1) analog input (0–1 V) One (1) analog (0–10 V)

^{*}Under defined conditions

Options

- Thermo Scientific™ EASY-Spray™
 ion source offers state-of-the-art
 performance from an effortless and robust
 plug-and-spray solution.
- Thermo Scientific Nanospray Flex ion source offers ultimate nanospray flexibility, with excellent spray stability and efficiency for the widest range of nanoflow columns
- ESI probe compatible with liquid flow rates of <1 µL/min to 1 mL/min without splitting
- APCI source compatible with liquid flow rates of 50 μL/min to 2 mL/min without splitting
- APCI/APPI source compatible with liquid flow rates of 50 μL/min to 2 mL/min without splitting
- Metal needle kits for high- and low-flow analyses



Software Features

Data System

- High-performance PC with Intel® microprocessor
- High-resolution LCD color monitor
- Microsoft Windows 7® operating system
- Microsoft Office® software package
- Thermo Scientific[™] Xcalibur[™] instrument control and data processing software
- · Workflow-based method editor

Operation Modes

- Full MS with high-resolution accuratemass detection
- Selected ion monitoring (SIM) with high-resolution accurate-mass detection
- Parallel reaction monitoring (PRM) for improved screening and quantitative confidence
- All-ion fragmentation (AIF) in the HCD collision cell with high-resolution accurate-mass detection
- In-source fragmentation of all ions
- Positive/negative ion switching on chromatographic timescale
- On-the-fly data-dependent decision making
- Timed SIM for scheduled data acquisition of the targets of interest

Exclusive Technologies

- Automatic gain control (AGC) ensures that the Orbitrap mass analyzer is always filled with the optimum number of ions for all scans
- High-performance HCD collision cell for highest performance MS/MS fragmentation
- Collision energy profiling using different collision energies for HCD fragmentation
- · Advanced signal processing
- · Interleaved operation
- Spectrum multiplexing for simultaneous detection of up to 10 precursor ions in the Orbitrap mass analyzer



Installation Requirements

Power

- 2 x 230 VAC ± 10% single phase, 15 A, 50/60 Hz, with earth ground for the instrument
- 120 or 230 VAC single phase with earth ground for the data system

Gas

Nitrogen

High-purity nitrogen gas supply (99% pure at 800 ± 30 kPa (8.0 ± 0.3 bar, 116 ± 4 psi))

Environment

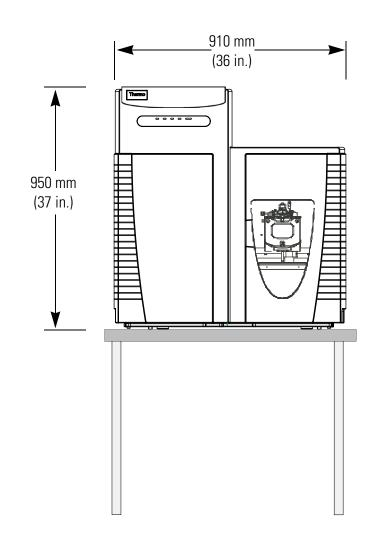
- System averages 2,500 W (~9,000 Btu/h) output when considering air conditioning needs
- Operating environment must be 15–26 °C (59–78 °F) and relative humidity must be 40–70% with no condensation

Weight

- Q Exactive Plus mass spectrometer: 182 kg (400 pounds) without forevacuum pump
- Forevacuum pump: 62 kg (136 pounds)

Dimensions

 Q Exactive Plus mass spectrometer: (h × d × w) 950 × 830 × 910 mm (37 × 33 × 36 inches)



For Research Use Only.

Not for use in diagnostic procedures.

www.thermofisher.com

©2016 Thermo Fisher Scientific Inc. All rights reserved. Intel is a registered trademark of Intel Corporation; Microsoft, Windows 7, and Microsoft Office are trademarks of the Microsoft Corporation. All other trademarks are the property of Thermo Fisher Scientific, Inc. and its subsidiaries. Specifications, terms and pricing are subject to change. Not all products are available in all countries. Please consult your local sales representative for details.

Africa-Other +27 11 570 1840 Australia +61 3 9757 4300 Austria +43 810 282 206 Belgium +32 53 73 42 41 Canada +1 800 530 8447 China +1 800 810 5118 +400 650 5118

Denmark +45 70 23 62 60 Europe-Other +43 1 333 50 34 0 Finland +358 9 3291 0200 France +33 1 60 92 48 00 Germany +49 6103 408 1014 India +91 22 6742 9494 Italy +39 02 950 591

Japan +81 45 453 9100 Latin America +1 561 688 8700 Middle East +43 1 333 50 34 0 Netherlands +31 76 579 55 55 New Zealand +64 9 980 6700 Norway +46 8 556 468 00 Russia/CIS +43 1 333 50 34 0 Singapore +65 6289 1190 South Africa +27 11 570 1840 Spain +34 914 845 965 Sweden +46 8 556 468 00 Switzerland +41 61 716 77 00 UK +44 1442 233555 USA +1 800 532 4752

