

High Performance Liquid Chromatography Nexera<sup>™</sup>

# Application News

# **Quantitative Analysis of Soy Isoflavones**

M. Kawashima

# User benefit

- Eight soy isoflavones can be analyzed in 30 min.
- Conventional HPLC systems can be used with the developed method.

### Introduction

In collaboration with the National Agriculture and **Food Research** Organization,



Shimadzu Corporation has been developing a simple, quick and accurate method of analyzing functional components in agricultural and food products. In this report, we introduce the method for analyzing isoflavones in soybeans and report the results of confirming the isoflavone content in one soybean variety.

Soy isoflavones are components that are conteined in soybeans, especially soybean germ. Soy isoflavones usually have a sugar-bound structure. Aglycone is known to have an estrogen-like effect because its molecular structure resembles that of human estrogen (female hormone). Therefore, the maximum daily intake of soy isoflavone recommended is 75 mg/day in Japan. In this report, an analysis method of soy isoflavones shown in Table 1 was developed.

Table 1 Target Compounds
Compound
Genistein
Daidzein
Glycitein
Genistin
Daidzin
6 "-O-malonyl genistin
6 "-O-malonyl daidine
6 "-O-malonyl glycitin

### Analytical Conditions

The analysis conditions were determined with reference to the existing analysis method.<sup>1)</sup> In the existing method, a mixture of water and acetonitrile, containing acetic acid, is used for mobile phases A and B.

In this method, ultra-pure water containing acetic acid for mobile phase A and acetonitrile containing acetic acid for mobile phase B were used to simplify mobile phase preparation.

A Shim-pack<sup>™</sup> GIST HP (150 mm ×4.6 mm I.D. 3 µm) column was used for the analysis and the target soy isoflavones were separated in 30 min. The analytical conditions are shown in Table 2.

	Table 2 Analytical Conditions
System	: Nexera X3
Column	: Shim-pack GIST-HP C18 <sup>*1</sup>
	(150 mm×4.6 mm l.D., 3 μm)
Mobile Phases	: A) 0.1 % acetic acid in H <sub>2</sub> O
	B) 0.1 % acetic acid in Acetonitrile
Gradient Program	: B conc. 15 % (0.00 min) - 25 % (5.00 min)
	- 35 % (20.00 min)-100 % (20.01-25.00 min)
	- 15 % (25.01-30.00 min)
Flow rate	: 1.0 mL/min (Maximum pressure: 16.5 MPa)
Column Temp.	:40 ° C
Injection volume	: 5 μL
Detection	: 254 nm

# Sample Pretreatment

The extraction was performed following the conditions determined with reference to the existing method<sup>1</sup>).

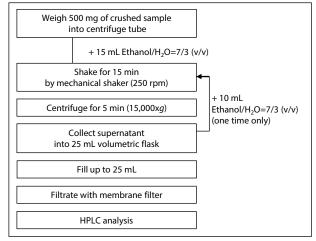


Fig. 1 Pretreatment Workflow

### Analysis Results of Standard Samples

The linearities were determined by standards analysis. Fig. 2 shows a representative chromatogram, and Table 3 shows the dynamic range and the coefficients of determination. Good linearities were obtained with a coefficient of determination (R<sup>2</sup>)  $\geq$  0.997 for all compounds.

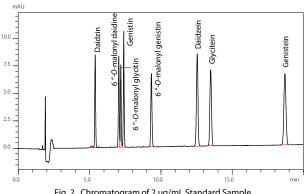


Fig. 2 Chromatogram of 2 µg/mL Standard Sample

\*1 P/N: 227-30041-05

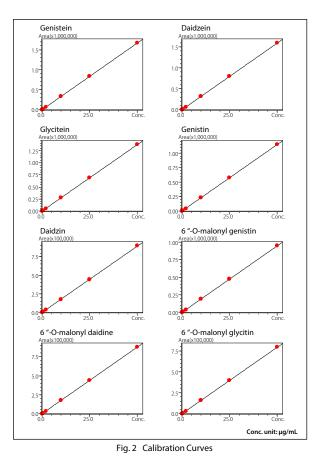
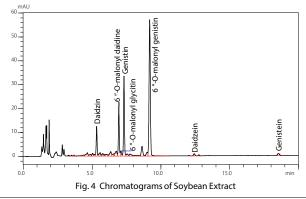


Table 3 Linear Range and Coefficient of Determination (R<sup>2</sup>)

Compound	Linea	r range (µợ	g/mL)	Coefficient of determination (R <sup>2</sup> )
Genistein	0.10	-	50	0.9999
Daidzein	0.10	-	50	0.9999
Glycitein	0.10	-	50	0.9999
Genistin	0.10	-	50	0.9999
Daidzin	0.10	-	50	0.9998
6 "-O-malonyl genistin	0.10	-	50	0.9999
6 "-O-malonyl daidine	0.10	-	50	0.9999
6 "-O-malonyl glycitin	0.10	-	50	0.9999

### Quantitative Results for Soybeans

The extract of soybean (Fukuyutaka) was analyzed to determine the content of isoflavones. Fig. 4 shows the chromatograms, and Table 5 shows the calculated content of each isoflavones in the soybean.



SHIMADZU

#### Shimadzu Corporation

Analytical & Measuring Instruments Division **Global Application Development Center** 

www.shimadzu.com/an/

#### Table 4 Isoflavone Content in Soybean

Compound	Content (mg/100g)		
Genistein	1.30		
Daidzein	1.00		
Glycitein	< LLOQ		
Genistin	32.05		
Daidzin	13.99		
6 "-O-malonyl genistin	85.35		
6 "-O-malonyl daidine	28.31		
6 "-O-malonyl glycitin	3.35		

#### Repeatability Test Results of Soybean Extract

Seven extracts were prepared from soybean (Fukuyutaka) and a repeatability test was performed to confirm the validity of the method. Table 5 shows the results. Good repeatability,  $RSD \leq 3\%$ , was obtained for all detected compounds.

Table 5 Repeatability Test Results (n=7)			
Compound	Repeatability (%RSD)		
Genistein	1.19 %		
Daidzein	1.32 %		
Glycitein	- (< LLOQ)		
Genistin	1.41 %		
Daidzin	1.13 %		
6 "-O-malonyl genistin	1.21 %		
6 "-O-malonyl daidine	1.49 %		
6 "-O-malonyl glycitin	2.56 %		

#### ■ Conclusion

- · Simultaneous analysis of eight isoflavones was performed using the Nexera series.
- The content of isoflavones in soybean (Fukuyutaka) was determined using the developed method.

<References>

1) Pharmaceutical and Food Safety Bureau, Ministry of Health, Labour, and Welfare, Government of Japan (PFSB), Guidelines for handling Foods for Specified Health Uses containing soy isoflavones, Food safety issue (Notice No. 0823001 of the Department of Food Safety)

This analytical method was developed in collaboration with the National Agriculture and Food Research Organization (scheduled from April, 2019 to March, 2022) at the Collaborative Research Laboratory for Analysis of Food Functionality in Shimadzu's Healthcare R&D Center. The analytical method and analysis data presented in this report were provided by Mr. Hironori Juichi and Ms. Yayoi Ichiki, researchers at the National Agriculture and Food Research Organization.

Nexera and Shim-pack are trademarks of Shimadzu Corporation in Japan and/or other countries.

01-00165-EN First Edition: Oct. 2021

For Research Use Only. Not for use in diagnostic procedure. This publication may contain references to products that are not available in your country. Please contact us to check the availability of these products in your country. The content of this publication shall not be reproduced, altered or sold for any commercial purpose without the written approval of Shimadzu. See http://www.shimadzu.com/about/trademarks/index.html for details.

Third party trademarks and trade names may be used in this publication to refer to either the entities or their products/services, whether or not they

The information contained herein is provided to you "as is" without warranty of any kind including without limitation warranties as to its accuracy or  $\mathbb{R}^{n}$ . completeness. Shimadzu does not assume any responsibility or liability for any damage, whether direct or indirect, relating to the use of this publication. This publication is based upon the information available to Shimadzu on or before the date of publication, and subject to change without notice.