

Application News

No. AD-0126

Water Analysis / LCMS-8060

Quantitative Analysis of Residual Artificial Sweeteners in Surface Water by Highly Sensitive LC/MS/MS Method

□ Introduction

Artificial sweeteners, being low caloric sugar substitutes, are widely used in food and beverages for decades. Researches on environmental occurrence and ecotoxicological effects of artificial sweeteners have increased in recent years [1]. Artificial sweeteners are found in surface waters and wastewaters at levels from ng/L to µg/L [1-3], which are classified as new emerging environmental contaminants. The artificial sweeteners which have been studied most in this field are acesulfame (ACE), cyclamate (CYC), saccharin (SAC) and sucralose (SUC) [1-4]. LC/MS/MS techniques have been used in these studies. However, pre-concentration of water sample is often required because of the needs for detection of trace levels of the compounds. A LC/MS/MS method was developed previously on LCMS-8040 for identification and quantification of ten artificial sweeteners in beverages [5]. In this Application News, a new LC/MS/MS method on LCMS-8060 is described, aiming at achieving ultra high sensitivity for direct quantitation of above-mentioned five artificial sweeteners in surface waters and drinking waters.

Experimental

Analytical conditions

A high sensitivity triple quadrupole system LCMS-8060, which is coupled with a Nexera UHPLC system, was employed in this study. A biphenyl column obtained from Phenomenex was used, which is described with features of enhanced selectivity and aqueous stability. A gradient elution program was developed for the five artificial sweeteners. The details of UHPLC and MS/MS conditions are compiled into Table 1.

Preparation of standards and samples

Stock solutions of the five artificial sweetener standards were prepared from powder chemicals in pure methanol. A mixed standard was prepared from the stocks and was diluted in series using Milli-Q water to 1, 5, 20, 50, 100, 250, 500 and 1000 ng/L as calibrants. The testing samples were obtained from a third-party laboratory, including treated water and local reservoir sampling water samples and a few spiked samples as controls. All the waters samples were injected to LC/MS/MS without any pre-treatment or enrichment.

Table 1: Analytical conditions of artificial sweeteners on LCMS-8060

Column	Kinetex 2.6µm Biphenyl 100Å (100 mm L. x 2.10mm I.D.)		
Mobile Phase	A: Water B: Methanol		
Elution Program	Gradient elution, 1%B (0.0-0.5 min), 30%B (1.5-2.0 min), 80%B (3.5-4.5 min), 1%B (4.6-6.0 min)		
Flow Rate	0.3 mL/min		
Oven Temp.	40 °C		
Injection	10 μL		
Interface	ESI Heated by heating gas		
MS Mode	MRM, Positive and Negative mode		
Block Temp.	500 °C		
DL Temp.	300 °C		
Interface Temp.	400 °C		
Nebulizing gas	N ₂ , 3 L/min		
Drying gas	N ₂ , 0 L/min		
Heating Gas	Zero air, 20 L/min		

Results and Discussion

A. High sensitivity MRM method for artificial sweeteners

The MRM transitions of the five artificial sweeteners optimized on LCMS-8060 are shown in Table 2. Acesulfame (ACE), cyclamate (CYC) and saccharin (SAC) are ionized in negative ESI/MRM mode, which is in accordance with that was reported in literatures [2-3]. For sucralose (SUC) and aspartame (ASP), positive ESI/MRM mode was used, because it gave better sensitivity and fragmentation spectrum. It was also reported by Noora Perkola et al. [4] that the positive MRM of sucralose is more sensitive than that of negative ESI/MRM mode. The parent ion of sucralose (SUC) in positive mode is sodium adduct ion m/z419.1, which produces two main product ions of m/z239 and m/z221.

With a fast gradient program, the five artificial sweeteners are eluted as sharp peaks as illustrated in Figure 1. Linear calibration curves were established based on quantifying MRMs of the five artificial sweeteners. The calibration curves and performance information of the quantitation method are shown in Figure 1 and Table 2.

Application No. AD-0126 News

Compound	Chemical	MRM Transitions & Parameter			RT, Calibration and Sensitivity						
	Formula	Precursor (m/z)	Product (m/z)	CE (V)	Relative Intensity	RT (min)	Range (ng/L)	Linearity R ²	LOD (ng/L)	LOQ (ng/L)	%RSD (n=3)
Acesulfame (ACE) C ₄ H ₅ NO ₄ S	162.1	82.1	16	100	0.86	5 – 1000	0.9994	0.27	0.82	2.6	
	C4H5INO4S	102.1	78.0	32	29	0.00	5 - 1000	0.9994	0.27	0.02	2.0
Cyclamate (CYC) C ₆ H ₁₃ NO ₃ S		470.4	79.9	26	100	1.03	5 – 1000	0.9968	1.1	3.4	4.7
	C6H13INO35	178.1	95.6	20	8						
Saccharin (SAC) C ₇ H ₅ NO ₃ S	182.0	105.8	18	100	1.66	5 – 1000	0.9978	2.5	7.5	5.1	
	C7H5INO35	102.0	41.9	24	112	1.00	5 - 1000	0.9978	2.5	6.1	5.1
Sucralose (SUC) C ₁₂ H ₁₉ Cl ₃ O		419.1	239.0	-21	100	3.56	20 – 1000	0.9986	30.6	92.7	9.2
	C12H19Cl3O8		220.9	-21	90						
Aspartame (ASP) C ₁₂	$C_{14}H_{18}N_2O_2$	295.1	120.0	-27	100	4.12	1 – 1000	0.9995	0.99	3.0	1.7
			180.0	-15	41						

Table 2: Summary of MRM transitions, retentions, calibration and sensitivity for five artificial sweeteners on LCMS-8060 with 10 µL injection

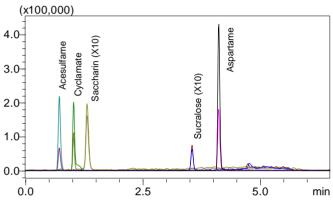


Figure 1: MRM chromatogram of five artificial sweeteners of a mixed standard of 500 ng/L on LCMS-8060 with 10 μL injection.

B. Analyses of treated water and reservoir water

The MRM method established was applied for screening and quantitation of the targeted artificial sweeteners in treated water (S1) and reservoir water (S2) samples. The samples were analyzed with an injection of 10 μ L and without any pretreatment or sample enrichment. In addition, two spiked diluents (Milli-Q water) at low and high concentrations as controls (C/L and C/H) prepared by a third-party laboratory were also analyzed with the method. The analysis results are shown in Table 3.

Table 3: Results of five artificial sweeteners in water samples* by direct MRM method on LCMS-8060.

Compd	RT	C (L)	C (H)	S1	S2
ACE	0.77	20	130	2.1	12
CYC	1.03	21	74	65	52
SAC	1.16	69	149	32	89
SUC	3.06	36	153	N.D.	34
ASP	4.12	3	92	N.D.	N.D.

* S1: Treated water, S2: Reservoir water, N.D.: Not Detected

The LODs of the method for the target artificial sweeteners are better than 2.5 ng/L, except for sucralose (SUC). The individual MRM peaks of mixed standards and reservoir sample (S1) are displayed in Figure 3. It can be seen that the peak intensity of SUC is relatively low in comparison with the other four compounds. The analysis results were based on an

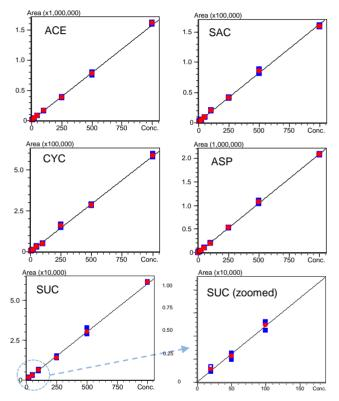


Figure 2: Calibration curves of five artificial sweetener standards in MRM mode on LCMS-8060 with 10 μ L injection.

injection volume of 10 μ L. With an increased injection volume of 30 μ L, the sensitivity of the method is expected to increase to be able to achieve a LOD of 10 ng/L for SUC.

Conclusions

A LC/MS/MS method with fast gradient elution of 6 minutes was established and applied in detection and quantitation of five artificial sweeteners, acesulfame (ACE), cyclamate (CYC), saccharin (SAC), sucralose (SUC) and aspartame (ASP), in surface water samples. Without any sample pretreatment or enrichment, the LODs of the method have achieved the level of low ng/L. This results indicate the possibility to apply the method for direct analysis of the target artificial sweeteners in surface waters and drinking waters without the need of sample enrichment.

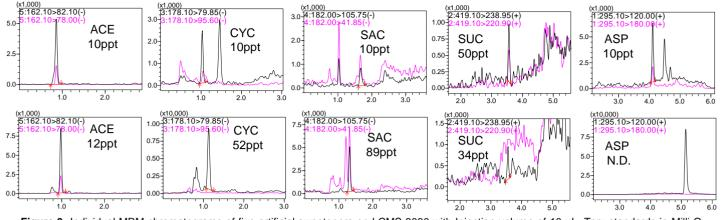


Figure 3: Individual MRM chromatograms of five artificial sweeteners on LCMS-8060 with Injection volume of 10 µL. Top: standards in Milli-Q water; Bottom: reservoir water sample.

References

- 1. Frank. T. Lange, Marco Scheurer, Heinz-J. Brauch, Anal Bioanal Chem (2012) 403: 2503-2518.
- 2. Marco Scheurer, Florian R. Stock, Heinz-J. Brauch and Frank. T. Lange, Water Research 44 (2010) 3573-3584.
- Douglas B. Mawhinney, Robert B. Young, Brett J. Vanderford, Thomas Borch and Shane A. Snyder, Environ. Sci. Technol, 2011, 45, 8716-8722.
- 4. Noora Perkola, Pirjo Sainio, Environmental pollution 184 (2014) 391-396.
- Jie Xing, Wantung Liw, Zhi Wei Edwin Ting, Yin Ling Chew and Zhaoqi Zhan, "Highly sensitive and robust LC/MS/MS method for quantitative analysis of articfical sweeteners in beverages", ASMS 2014, PM351

Disclaimer: The data and instruments presented in this Application News are intended for Research Use Only (RUO). Not for use in diagnostic procedures.



Application Development & Support Centre, SHIMADZU (Asia Pacific) Pte. Ltd, 79 Science Park Drive, #02-01/08 Cintech IV, Singapore 118264, www.shimadzu.com.sg; Tel: +65-6778 6280 Fax: +65-6778 2050