

Multi-component quantitative analysis of pharmaceuticals and personal care products in the environment by LC-MS/MS with fast polarity switching

ISCC 2012 0.34

Anja Grüning¹, Susanne Kräher¹, Natsuyo Asano², Kiyomi Arakawa², Shinjiro Fujita², Kazuo Mukaibatake², Ichiro Hirano² ¹Shimadzu Europa GmbH, Albert-Hahn-Straße 6-10, Germany² Shimadzu Corporation, 1, Nishinokyo-Kuwabaracho, Nakagyo-ku, Japan

Introduction

Pharmaceuticals and personal care products (PPCPs) constitute a group of emerging contaminants which have received considerable attention in recent years. Monitoring of PPCPs in the environment is vital as many of these compounds are ubiquitous, persistent and biologically active with recognised endocrine-disruption functions. Given the hazardous nature of these compounds, there is a need to provide fast and sensitive multi-residue methods that are able to analyze multiple classes of compound within one analytical procedure. Here we report a new multi-residue UHPLC-ESI-QqQ method that utilizes fast polarity switching with an optimized chromatographic gradient that removes matrix effects and results in excellent ng/L detection levels. Furthermore, we have evaluated the performance of polarity switching in comparison to dedicated single polarity experiments.

Materials and Methods

Natural river and lake water was collected from the Shiga region (Japan) and spiked, without any sample

pre-treatment, at a range of concentration levels (1 - 10000 ng/L) with 15 PPCPs.

Table 1 Analytical conditions.

UHPLC					
LC system:	Nexera (Shimadzu, Japan)				
Analysis Column:	Shim-pack XR-ODSIII (2.0 mml.D. x 50 mmL., 1.6 µm)				
Mobile Phase A:	0.1% Formic acid - Water				
Mobile Phase B:	Acetonitrile				
Gradient Program:	0%B (0-6 min) – 80%B (16 min) – 100%B (16.01-18 min) – 0%B (18.01-21 min)				
Flow rate:	0.4 mL/min				
Column Temperature:	40°C				
Injection Volume:	ection Volume: 40 µL				
MS					
MS system:	LCMS-8080 (Shimadzu, Japan)				
lonization:	ESI (positive/negative)				
Nebulizing Gas Flow:	3.00				
Curtain Gas Flow:	3.50				
Heating Gas Flow:	12.00				
Probe Temperature :	450°C				
HSID Temperature :	300°C				

A higher sensitivity triple quadruple mass spectrometer (LCMS-8080, Shimadzu, Japan) operating in SRM mode

with fast polarity switching (20 msec) was used for the detection of positively and negatively charged analytes.

with fast polarity switching

Results

Analysis of PPCPs spiked in environmental water

As a result of the complex matrix in which PPCPs are present, the occurrence of ion suppression/enhancement can reduce MS/MS detection limits. For this reason, an optimized gradient was developed that focused target

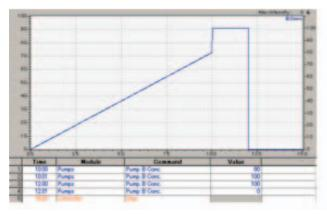
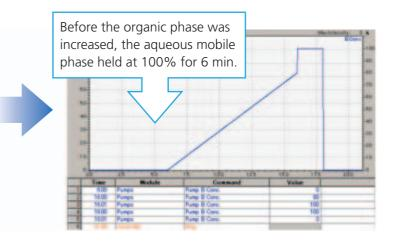


Fig. 1 Gradient program of LC.

All compounds were measured by SRM with fast polarity switching (20 msec) for multi-component analysis. Excellent limits of quantification were achieved in the range 1 - 50 ng/L for nearly all studied compounds, with outstanding

analytes at the head of the chromatographic column while allowing the interfering environmental matrix to be eluted (Fig. 1).



linearity ($R^2 > 0.999$). The analysis results of 15 PPCPs are shown in Table 2, Fig. 2 shows calibration curves for three selected PPCPs: Carbamazepine, Albeterol and Ibprofen.

Compound	Delevitu	Duluit Transition	LOQ (ng/L)		%Recoery (100 ng/L)	
	Polarity Transition	River	Lake	River	Lake	
Albuterol	pos	240.20>148.20	5	5	148	112
Acetaminophen	pos	152.10>110.30	50	50	80	87
Trimethoprim	pos	291.20>230.20	5	25	143	118
Sulfamethoxazole	pos	254.00>92.30	25	50	104	76
Carbamazepine	pos	237.10>194.20	1	2.5	94	68
Dehydronifedipine	pos	345.20>284.10	5	25	97	75
Naproxen	pos	231.10>185.20	10	25	99	76
Antipyrine	pos	189.00>56.20	10	25	106	82
Doxycycline	pos	445.00>428.00	100	50	79	56
Isopropylantipyrine	pos	231.00>189.00	2.5	5	103	82
Warfarin	pos	309.00>163.00	5	10	86	60
	neg	307.00>161.20	25	50	91	103
Ibuprofen	neg	205.30>161.40	50	50	106	87
Gemfibrozil	neg	249.30>121.30	25	50	114	77
Triclocarban	neg	313.10>160.20	25	25	120	98
Triclosan	neg	287.00>34.90	50	100	105	74

Table 2 MRM mode parameters and analysis results for each PPCPs.

SHIMADZU Excellence in Science Multi-component quantitative analysis of pharmaceuticals and personal care products in the environment by LC-MS/MS with fast polarity switching

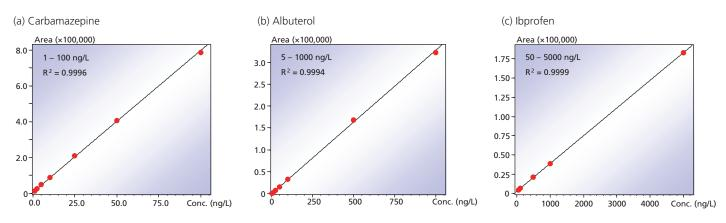


Fig. 2 Calibration curves for Carbamazepine (a), Albeterol (b) and Ibprofen (c); (a) was spiked in river water, (b) and (c) were spiked in lake water.

Polarity Switching

To evaluate the capability of polarity switching the data quality obtained was compared to dedicated positive or negative analysis.

Data quality obtained during polarity switching experiments was directly comparable to that achieved during dedicated

positive or negative analysis (Fig. 3).

Long term stability was investigated by making 100 injections over 10 hours. Polarity switching data indicates excellent stability over the analysis time (Fig. 4, Table 3).

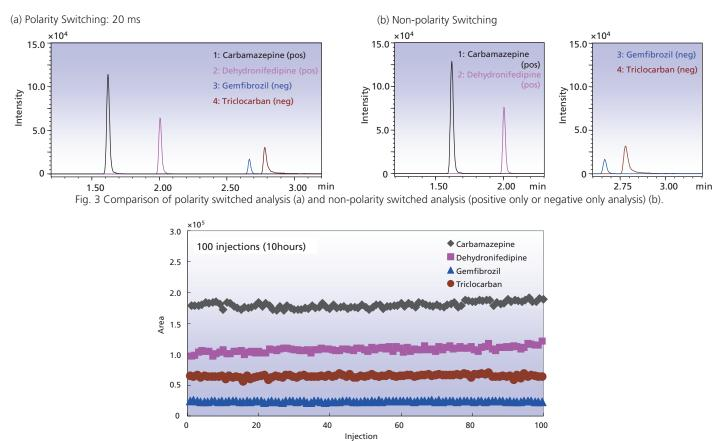


Fig. 4 Results for area variation across the 100 serial analyses.

Multi-component quantitative analysis of pharmaceuticals and personal care products in the environment by LC-MS/MS with fast polarity switching

	Compound	Polarity	Transition	%RSD
1	Carbamazepine	pos	237.10 > 194.20	2.70
2	Dehydronifedipine	pos	345.20 > 284.10	3.94
3	Gemfibrozil	neg	249.30 > 121.30	3.10
4	Triclocarban	neg	313.10 > 160.20	3.52

Table 3 Analysis results for respective compounds.

Conclusion

- Optimization of the LC gradient program resulted in the reduction of matrix effect and the recoveries of 70 120 % for almost all studied compounds.
- Using LCMS-8080, excellent sensitivity and linearity were obtained for PPCPs spiked in environmental water samples.
- Fast polarity switching results were shown to be comparable to dedicated single polarity experiments for the analysis of PPCPs in environmental samples.



Shimadzu Corporation www.shimadzu.com/an/

For Research Use Only. Not for use in diagnostic procedures. The content of this publication shall not be reproduced, altered or sold for any commercial purpose without the written approval of Shimadzu. The information contained herein is provided to you "as is" without warranty of any kind including without limitation warranties as to its accuracy or completeness. Shimadzu does not assume any responsibility or liability for any damage, whether direct or indirect, relating to the use of this publication. This publication is based upon the information available to Shimadzu on or before the date of publication, and subject to change without notice.

© Shimadzu Corporation, 2012