

Exploring the application of a universal method for pesticide screening in foods using a high data acquisition speed MS/MS

IMSC 2012 PTh-175

Ichiro Hirano¹ Yuka Fujito², Kiyomi Arakawa¹, Yusuke Inohana¹ ¹Shimadzu Corporation, Kyoto, Japan, ²Shimadzu Analytical & Measuring Center, Inc., Kyoto, Japan

PO-CON1215E



Exploring the application of a universal method for pesticide screening in foods using a high data acquisition speed MS/MS

Introduction

Effective management, use, and disposal of agrochemicals, particularly pesticides, is an increasingly important health and environment issue in developing countries where economies may be heavily reliant on agriculture. The conventional approach to monitor these pesticides is to develop highly optimized triple quadrupole MRM methods to achieve the required levels of sensitivity, selectivity and speed of analysis whilst still providing confidence in pesticide identification. In this study LCMS technology, developed for ultra-fast scanning MRM analysis, allows the possibility of a single generic 'universal' method. High speed MRM analysis and a generic parameters were used for screening 172 pesticides (344 MRM transitions) with 5 msec dwell and 1 msec pause times in food matrices.

Materials and Methods Sample Preparation

Sample: 5 g	- Addition of 20 mL of water and then left to stand for 15 min.			
	- Addition of 50 mL of acetonitrile			
Homogenize Extraction	Preparation of 100 mL solution of supernatant with acetonitlie. Partitioned 20 mL of extracted solution (equivalent to 1 g of sample)			
Suction Filtration	Addition of 10 g of NaCl and 20 mL of 0.5 mol/L phosphate buffer (pH 7.0)			
Salting-out	Shaking for 10 min after adding adequate amount of anhydrous sodium sulfate.			
Dehydration				
	- Filtration			
Concentration	- Residue dissolved in 2 mL of 25% toluene / acetonitrile			
Purification by ENVI-Carb/LC-NH2 column				
	- Conditioned with 10 mL of 25% toluene / acetonitrile			
	Elution with 20 mL of 25% toluene / acetonitrile			
Concentration				
Analyte	-4 mL of solution was prepared by dissolving in methanol			

Analytical Conditions

HPLC : Nexera UHPLC system				
Column	: Shim-pack XR-ODSII (75 mm × 2 mml.D., 2.2 um)			
Mobile phase	: A ; 5 mM ammonium acetate – water			
	B ; 5 mM ammonium acetate – methanol			
Gradient program	: 30% B (0 min.) \rightarrow 80% B (4 min.) \rightarrow 95% B			
	(10-15 min.) → 30% B (15.01-20 min.)			
Flow rate	: 0.2 mL / min.			
Column temperature : 40°C				
MS : LCMS-8040 Triple quadrupole mass spectrometer Ionization : ESI (Positive / Negative)				
lon spray voltage	: +4.5 kV / -3.5 kV			
MRM	: 344 MRM transitions (2 MRMs / compound)			

Features of LCMS-8040

- 5 times higher sensitivity compared to LCMS-8030
- An ultra fast scan speed of **15000 u / sec.**
- An ultra fast polarity switching of **15 msec.**
- An ultra fast MRM transition speed of 555 ch./ sec.

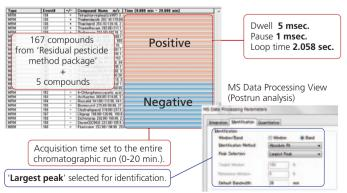


Fig. 1 LCMS-8040 Triple Quadrupole Mass Spectrometer

Setting of MRM analysis & integration parameter

• In this study, no scheduling of MRM transitions was applied; thereby creating a universal generic method.

FiltrInstrument Parameters View (Realtime analysis)





Exploring the application of a universal method for pesticide screening in foods using a high data acquisition speed MS/MS

Results Screening of 10 pesticides in food matrices

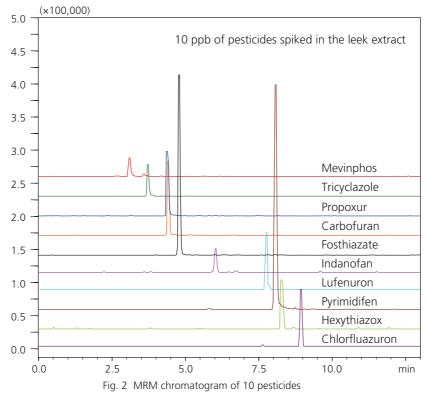


Table 2 Result of 10 pesticides screening (10 ppb spiked in each matrices)

Compounds	LeeK	Paprika	Green tea leaves
Carbofuran	\checkmark	\checkmark	\checkmark
Chlorfluazuron	\checkmark	\checkmark	\checkmark
Fosthiazate	\checkmark	\checkmark	\checkmark
Hexythiazox	\checkmark	\checkmark	\checkmark
Indanofan	\checkmark	\checkmark	\checkmark
Lufenuron	\checkmark	\checkmark	\checkmark
Mevinphos	\checkmark	\checkmark	\checkmark
Propoxur	\checkmark	\checkmark	\checkmark
Pyrimidifen	\checkmark	\checkmark	\checkmark
Tricyclazole	\checkmark	\checkmark	\checkmark
False positives*	8	7	10

• All peaks were automatically selected as the target compound to permit automatic identification of target analytes without retention time information. (*Number of false positives out of 172 screened pesticides.)



Exploring the application of a universal method for pesticide screening in foods using a high data acquisition speed MS/MS

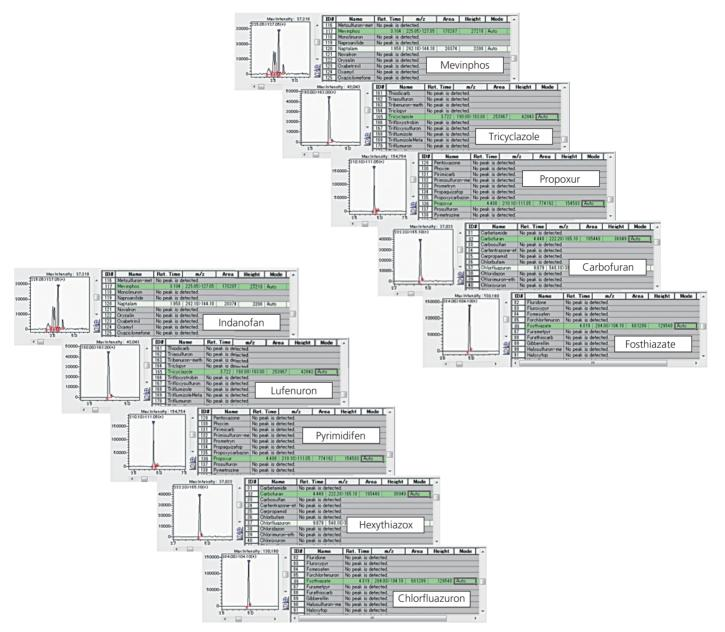


Fig. 3 Result of automatic identification (10 ppb spiked in the green tea leaves)

Conclusion

• Pesticides spiked in all matrices at 10 ppb (10 compounds) could be automatically detected using fast 5 msec MRM with 15 msec polarity switching without retention time information.

First Edition: September, 2012



Shimadzu Corporation www.shimadzu.com/an/

For Research Use Only. Not for use in diagnostic procedures.

For Research Use Univ. Not for use in diagnostic procedures. The content of this publication shall not be reproduced, altered or sold for any commercial purpose without the written approval of Shimadzu. The information contained herein is provided to you "as is" without warranty of any kind including without limitation warranties as to its accuracy or completeness. Shimadzu does not assume any responsibility or liability for any damage, whether direct or indirect, relating to the use of this publication. This publication is based upon the information available to Shimadzu on or before the date of publication, and subject to absence without antice. to change without notice.

© Shimadzu Corporation, 2012