

Evaluation of the higher sensitive LC/MS/MS incorporates novel desolvation technologies to achieve low femto-gram LOQ



Shinjiro Fujita, Natsuyo Asano, Kazuo Mukaibatake SHIMADZU CORPORATION, Kyoto, JAPAN



Evaluation of the higher sensitive LC/MS/MS incorporates novel desolvation technologies to achieve low femto-gram LOQ

Introduction

The triple quadrupole mass spectrometer is widely used in various application fields to quantify the trace amount of compounds because of excellent sensitivity and selectivity. In order to exceed the low femto-gram barrier, many researchers have been developing new desolvation technologies at either ESI sprayer or MS inlet. In this paper we present the development novel desolvation devices coupled to a highly sensitive triple quadrupole mass spectrometer utilizing a coaxial hot gas ion source and the heated multi-orthogonal interface (Hot Source Induced Desolvation: HSID) mounted at the inlet of mass spectrometer. The combination of the coaxial hot gas and the HSID enhanced desolvation efficiency which resulted in low femto-gram limit of quantitation.

Methods


7 commercially available drug samples (Verapamil, Alprazolam, Carbamazepine, Cilostazol, Lidocaine, Fluticasone and Testosterone) were prepared for the sensitivity evaluation of LCMS-8080 triple quadrupole mass spectrometer (Shimadzu Corporation, Japan) equipped with coaxial hot gas and HSID interface. All samples were analyzed by the Multiple Reaction Monitoring (MRM). MRM parameters including MRM transitions and collision energy as well as compound dependent ion transfer voltages were optimized through automatic MRM optimization functionality incorporated in LabSolution software (Shimadzu Corporation, Japan). The temperatures of



Fig. 1 LCMS-8080 triple quadrupole mass spectrometer.


coaxial hot gas and HSID were optimized for each sample. Chromatographic separations were carried out on a Nexera MP system (Shimadzu Corporation, Japan) using a Shim-pack XR-ODSIII (50 mmL.× 2.0 mmI.D., 1.6 mm).

Coaxial Hot Gas



High temperature gas blowing around the electro spray coaxially achieves highly efficient desolvation and accelerates ionization, resulting in larger volumes of ions introduced into the mass spectrometer.

HSID (Hot Source Induced Desolvation)



Noise derived from neutral species or unwanted ions are strongly reduced in the multi orthogonal region which is heated to a high temperature and achieves excellent signal to noise ratio.

Fig. 2 Coaxial hot gas and HSID.

Evaluation of the higher sensitive LC/MS/MS incorporates novel desolvation technologies to achieve low femto-gram LOQ

Results

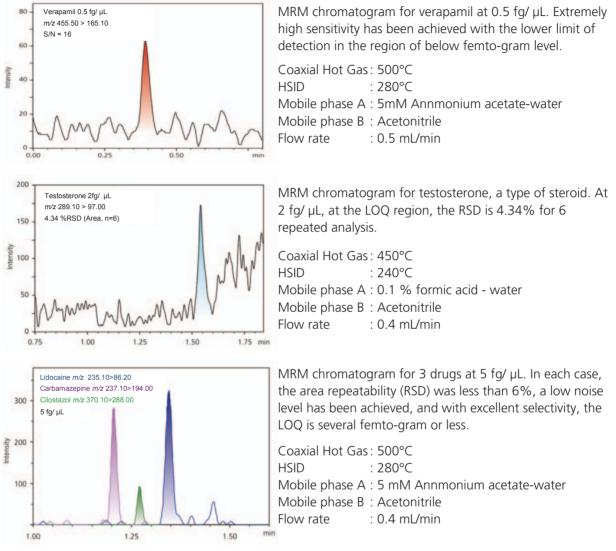


Fig. 3 MRM chromatograms at lower concentration.

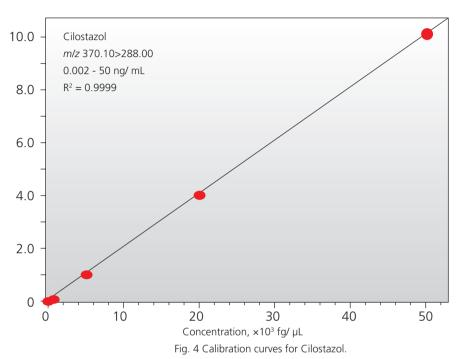
| Compounds | Dynamic Range (fg/ µL) | R ² | Area %RSD | |
|---------------|------------------------|----------------|------------|--|
| Verapamil | 0.5-200,000 | 0.9995 | 0.08-10.70 | |
| Alprazolam | 2-100,000 | 0.9998 | 1.78-7.92 | |
| Carbamazepine | 2-20,000 | 0.9999 | 0.93-6.54 | |
| Cilostazol | 2-50,000 | 0.9999 | 0.42-12.38 | |
| Lidocaine | 5-50,000 | 0.9996 | 0.36-8.10 | |
| Fluticasone | 5-200,000 | 0.9999 | 0.39-18.63 | |
| Testosterone | 2-20,000 | 0.9997 | 0.40-4.34 | |

Table 2 ynamic range, linearity (R²) and Area %RSD for each compound



With cilostazol calibration curves, an extremely good linearity value of $R^2 = 0.9999$ was obtained across a dynamic range from 2 fg/ µL to 50,000 fg/ µL. In addition,

even at low concentrations, a relative error under 10 % and RSD under 15 % were achieved.



| Perared Concentration x10 ³ fg/ µL | Measured Concentration x10 ³ fg/ µL | Area %RSD (N=5) | | |
|--|---|--------------------|-------|--|
| 0.002 | 0.0021 | 5.89 | 12.38 | |
| 0.005 | 0.0048 | -3.76 | 5.03 | |
| 0.05 | 0.049 | -1.62 | 2.78 | |
| 0.2 | 0.20 | -1.35 | 1.47 | |
| 0.5 | 0.50 | -0.20 | 1.46 | |
| 5 | 4.99 | -0.24 | 0.42 | |
| 20 | 20.09 | 0.43 | 0.93 | |
| 50 | 49.93 | -0.14 | 0.57 | |

| Table 3 Relative | Error (RE) | and Area | %RSD for | each o | concentration | of | Cilostazol. |
|------------------|------------|-----------|------------|--------|---------------|----|-------------|
| Tuble 5 Relative | | and / aca | /01/30 101 | cucii | concentration | 01 | chostazon. |

Conclusions

Using LCMS-8080 equipped with coaxial hot gas and HSID, low femto-gram LOQs were achieved for all 7 drugs (Verapamil, Alprazolam, Carbamazepine, Cilostazol, Lidocaine, Fluticasone and Testosterone) delivering excellent linearity of $R^2 > 0.999$ across wide range from low to high concentrations.

First Edition: September, 2012



Shimadzu Corporation www.shimadzu.com/an/

For Research Use Only. Not for use in diagnostic procedures.

For Research Use Univ. Not for use in diagnostic procedures. The content of this publication shall not be reproduced, altered or sold for any commercial purpose without the written approval of Shimadzu. The information contained herein is provided to you "as is" without warranty of any kind including without limitation warranties as to its accuracy or completeness. Shimadzu does not assume any responsibility or liability for any damage, whether direct or indirect, relating to the use of this publication. This publication is based upon the information available to Shimadzu on or before the date of publication, and subject to change without notice.

© Shimadzu Corporation, 2012