Determination of cationic polar pesticides in cereals using improved cation-exchange separation technology combined with suppressed conductivity and tandem mass spectrometry

Terri T. Christison, Sachin P. Patil, John E. Madden, Jeff Rohrer, and Scott Pritchett Thermo Fisher Scientific, 1214 Oakmead Parkway, Sunnyvale, CA, USA 94085

Abstract

Purpose: Demonstrate the determination of quaternary amine polar pesticides (mepiquat, chlormequat, paraquat, and diquat) in oat cereal extracts using cation-exchange chromatography and tandem mass spectrometry.

Methods: Four quaternary amine polar pesticide residues were extracted from oat cereals using version 12 of the European Research Laboratory (EURL) Quick Polar Pesticide extraction (QuPPE) method. The analytes were separated on a Thermo Scientific[™] Dionex[™] IonPac[™] CS21-Fast-4µm, designed to resolve quaternary amine pesticides and the matrix ions within 15 min plus a 15 min, 1 mM MSA wash to remove the sample matrix from the column (total run time of 34 min). The quaternary amine polar pesticide analytes were determined and quantitated by Tandem MS detection using selective reaction monitoring (SRM).

Software

Thermo Scientific[™] Chromeleon[™] Data Systems (CDS) 7 version 3



Figure 3. IC (left) and SRM (right) chromatograms show separation of mixed cations and resolution of quaternary amine pesticide standards.

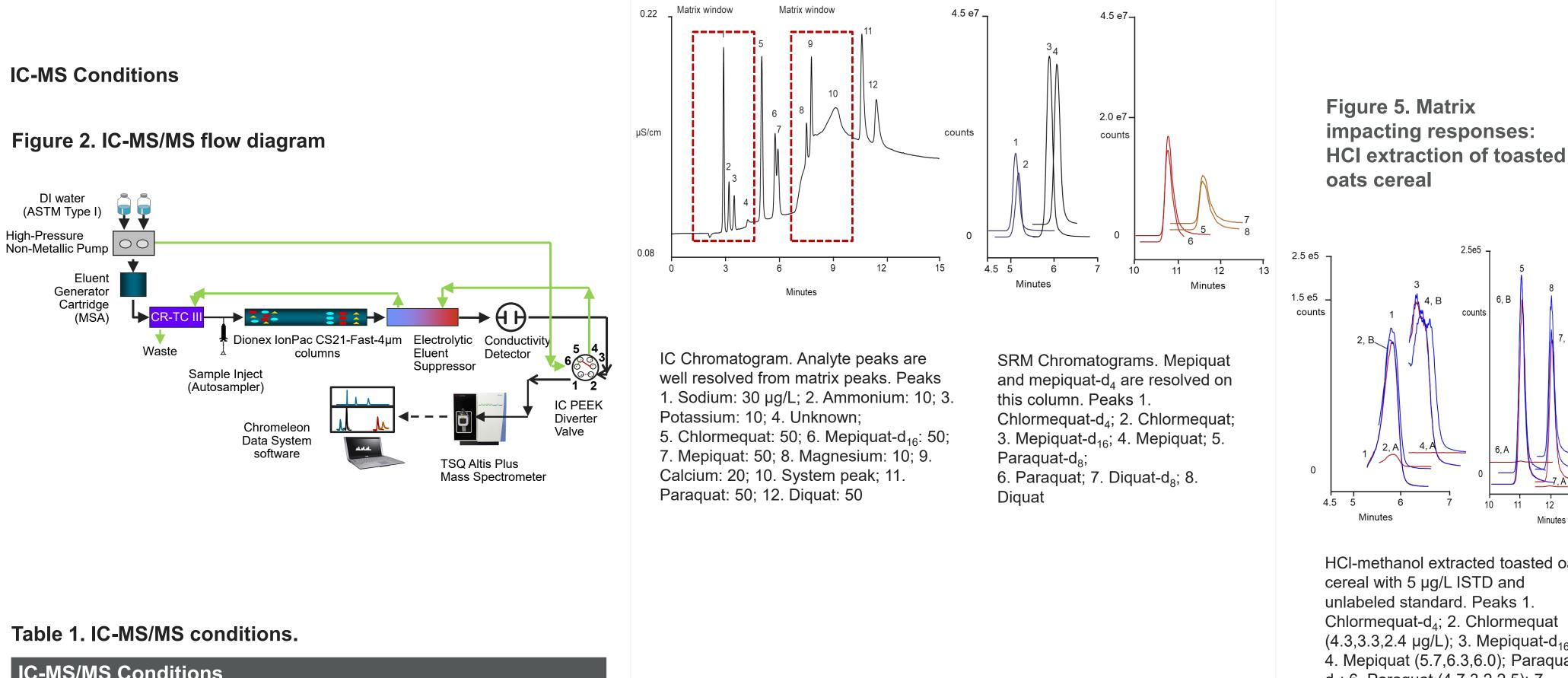


Figure 5 shows the matrix effects of HCI-methanol extracted toasted oat cereal. Figure 6 shows that a 15 min wash of 1 mM MSA removes the matrix interference.

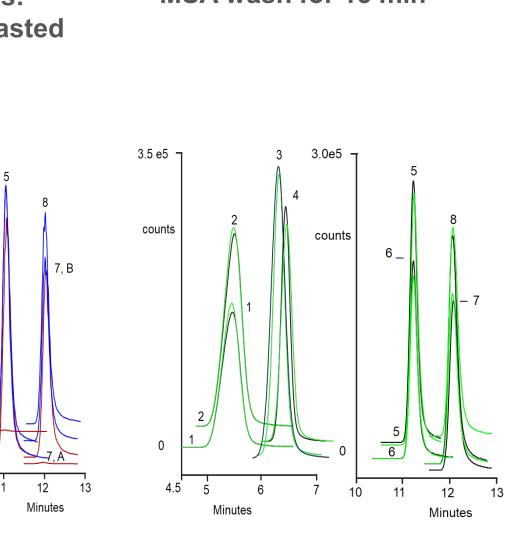
Figure 5. Matrix impacting responses: Figure 6. Added 1 mM MSA wash for 15 min

Thermo Fisher S C I E N T I F I C

Results: The oat cereal samples had 0.4 to 1.7 µg/kg residual contamination from quaternary amines polar pesticides, well within the MRL of 0.02 to 15 mg/kg. Samples extracted with HCI required a 15 min 1 mM MSA wash to remove the sample matrix from the column. The application had good recoveries by MS/MS (85-117%) and sensitivity to $\sim 0.1 \mu g/L$ (LODs).

Introduction

Polar pesticides are applied as desiccants just before harvest to ensure early and fast drying and to avoid mold contamination. However, this practice results in a higher risk of "pesticide" contamination to the food supply. Due to their ionic and charged nature, ion chromatography separations are more suitable than traditional separation methods. Anionic polar pesticides have been previously demonstrated by IC-MS¹, but cationic polar pesticides are more challenging due to their similar chemical structures and strong interaction with cation-exchange columns. Extraction, separation, and sensitive detection methods are needed to quantify residual polar pesticide contamination in food, including the challenging oat cereals.



HCI-methanol extracted toasted oat cereal with 5 µg/L ISTD and unlabeled standard. Peaks 1. Chlormequat-d₄; 2. Chlormequat (4.3,3.3,2.4 µg/L); 3. Mepiquat-d₁₆; 4. Mepiquat (5.7,6.3,6.0); Paraquatd₈; 6. Paraquat (4.7,3.2,2.5); 7. Diquat-d₈; 8. Diquat (4.6,3.0,1.8)

HCI-methanol extracted of toasted oat cereal with 5 µg/L ISTD and unlabeled standard. Peaks 1. Chlormequat- d_4 ; 2. Chlormequat (4.3,4.3 µg/L); 3. Mepiquat-d₁₆; 4. Mepiquat (5.7,5.7); Paraquat-d₈; 6. Paraquat (4.7,4.7); 7. Diquat-d₈; 8.Diquat (4.6,4.5)

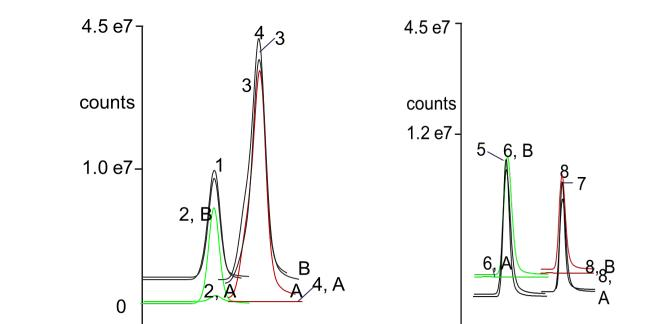
IC-MS/MS Conditions

- Thermo Scientific[™] Dionex[™] IonPac[™] CG21-Columns: Fast-4µm guard, and Thermo Scientific™ Dionex[™] IonPac[™] CS21-Fast-4µm analytical column, 2 mm i.d.
- MSA 3 mM MSA (-4 to 0 min), 3–6 mM (0.1 to 3.6 min), 6–22 mM (3.6 to 6 min), 22–25 mM (6 to Gradient: 15 min), 1 mM (15-30 min), 3 mM (30 min)
- Thermo Scientific[™] Dionex[™] EGC 500 MSA Eluent eluent cartridge, Thermo Scientific[™] Dionex[™] Source: CR-CTC III trap column and high pressure degas module

0.30 mL/min Flow Rate 10 µL Inj. Vol.: Column: 40 °C; IC Temp.:

Detector-suppressor compartment: 20 °C

Figure 4. SRM chromatograms of formic acid-methanol extracted oatmeal showing: A) quaternary amine pesticides and B) added quaternary amine pesticide standards.



Conclusions

This application note demonstrated an IC-MS/MS method for accurate (86 to 118% recoveries), and sensitive (LODs of < 0.1 $\mu g/L$ or < 0.5 $\mu g/kg$) determinations of mepiquat, chlormequat, paraquat, and diquat, four quaternary amine pesticides, in oat cereals. These determinations were facilitated by a Dionex IonPac CS21-Fast-4µm column that delivered baseline resolution of cations and quaternary amines, including the similar structured paraquat and diquat ions. More information can be found in Technical Note TN73990 and Application Note AN000607 in AppsLab.com^{3,4}

Materials and methods

Sample Preparation

Ground oatmeal and ground toasted oat cereal were extracted according to the EURY-FV version 12 extraction method² (Figure 1). For quantitative determinations of chlormequat and mepiquat: the recommended acid is 100 mM formic acid; paraguat and diquat: 100 mM HCl.

Figure 1. EURY-FV QuPPE version 12 extraction method recommended for quantitation of quaternary amine pesticides in cereals

Add 10-20 mL of 1:1 methanol/100 mM acid to 5 g of ground
oats cereal

Shake 1 min. Extract 15 min in 80 °C shaking hot water bath

Cool 1 min at room temperature and 120 min at -20 ° C

Centrifuge for 15 min at 20 °C, 16,000 x g

Extract supernatant (top). Filter 0.45 µm. Dilute 1:5 with DI water

1 st Detection:	• •				
Run time:	34 min				
2 nd Detection:	TSQ Altis plus triple quadrupole mass spectrometer, HESI-II, SRM mode				
Flow (N_2) :	Sheath: 45 (arb), Aux: 3 (arb), Sweep: 2 (arb)				
MS temp.:	Vaporizer: 300 °C, Ion transfer tube: 350 °C				
Make-up solv.:	None				
SRM Cond.:	Polarity:	Positive			
	Cycle time (s):	0.8 s			
	Resolution (FWHM):	Q1: 0.7; Q3: 1.2			
	CID gas (mTorr)	1.5			
	Source fragmentation:	10			
	Chromatography:	Peak width: 6 s			

4.5 5 6 7 Minutes		10	11 12 13 Minutes
Peaks:	А	В	
1. Chlormequat-d ₄	5.0	5.0	µg/L
2. Chlormequat	0.36	6.34	
3. Mepiquat-d ₁₆	5.0	5.0	
4. Mepiquat	< 0.08	5.77	
5. Paraquat-d ₈	5.0	5.0	
6. Paraquat	0.22	5.93	
7. Diquat-d ₈	5.0	5.0	
8. Diquat	0.36	6.06	

Table 3. Recovery results of $5 \mu g/L$ of added standard.

	Chlormequat		Mepiquat		Paraquat		Diquat	
	Found (µg/L)	Rec. (%)	Found (µg/L)	Rec. (%)	Found (µg/L)	Rec. (%)	Found (µg/L)	Rec (%)
	Ground Oatmeal							
Α	0.36	117	<0.08	116	0.22	113	0.36	113
В	0.51	98.9	<0.08	118	0.24	95.4	0.37	96.3
	Ground Toasted Oats							
Α	<0.09	85.8	<0.08	85.6	0.29	88.2	0.42	94.3
В	<0.09	96.5	<0.08	113	0.24	95.4	0.37	90.8

A: formic acid-methanol extraction. **B: HCI-methanol extraction.**

References

1.Kolberg, D.I.S, Mack, D., Anastassiades, M., Hetmanski, M.T., Fussell, R.J., Meijer, T., Mol, H.G. DOI 10.1007/s00216-012-6340-9

2. European Commission, Quick Polar Pesticide method, QuPPe-PO, v.12

3. Madden, J.E., Saini, C., Thermo Scientific TN73990

4. Christison, T., Madden, J.E., Rohrer, J. Thermo Scientific AN000607

Trademarks/licensing

© 2022 Thermo Fisher Scientific Inc. All rights reserved. All trademarks are the property of Thermo Fisher Scientific. EURL is a trademark of European Commission and European Research Laboratories. This information is presented as an example of the capabilities of Thermo Fisher Scientific products. It is not intended to encourage use of these products in any manner that might

Table 2. SRM table.

	Precursor	Product		
	(m/z)	(m/z)	CE (V)	
Chlormequat-d ₄	126	57.9	30	
Chlormequat	122.1	62.9	30	
Mepiquat-d ₁₆	130	110	30	
Mepiquat	114.1	98.1	30	
Paraquat-d ₈	97	179	19	
Paraquat	93	171	19	
Diquat-d ₈	96	88.5	19	
Diquat	92	157.1	19	

Equipment

Thermo Scientific[™] Dionex[™] ICS-6000 HPIC IC system

Thermo Scientific[™] Dionex[™] AS-AP autosampler

Thermo Scientific[™] TSQ Altis[™] Plus triple quadrupole mass spectrometer

Results

Figure 3 shows the IC and SRM chromatograms of a mixed standard. MS calibration curves (not shown) were generated by the MS responses to five standards from 1-100 µg/L and found to be second order, quadratic. The estimated LODs, using 3x S/N *t-test* were 0.07-0.09 µg/L.

Figure 4 shows IC and SRM chromatograms of diluted, formic acid-methanol extracted oatmeal sample. Pesticide peaks are well resolved by MS/MS.

Tables 3 and 4 summarize the recovery results and calculated results.

	Chlormequat	Mepiquat	Paraquat	Diquat		
	(mg/kg)	(mg/kg)	(mg/kg)	(mg/kg)		
EU MRLs	15	3.0	0.02	2.0		
	Ground Oatmeal					
А	0.00072	< 0.00021	0.00044	0.00071		
В	0.00102	< 0.00021	0.00047	0.00074		
	Ground Toasted Oats					
А	< 0.00046	< 0.00042	0.00116	0.00168		
В	< 0.00046	< 0.00042	0.00094	0.00147		

A: formic acid-methanol extraction **B: HCI-methanol extraction**

infringe the intellectual property rights of others.

Learn more at thermofisher.com/pesticide-residues-analysis